

Supplemental Guide: Complex Family Planning



January 2022

TABLE OF CONTENTS

INTRODUCTION	3
PATIENT CARE	4
Complex Procedural Management: Uterine Evacuation Peri-Procedural Care Complex Medication Management of Uterine Evacuation Complex Contraception Provision Complex Management of Abnormal Pregnancy Serving as a Consultant	
MEDICAL KNOWLEDGE	15
Anatomy and PhysiologyPharmacologyComplex Contraception	17
SYSTEMS-BASED PRACTICE	20
Patient Safety Quality Improvement System Navigation for Patient-Centered Care Community and Population Health Physician Role in Health Care Systems	22 23 25
PRACTICE-BASED LEARNING AND IMPROVEMENT	29
Evidence-Based and Informed PracticeReflective Practice and Commitment to Personal GrowthScholarly Activity	31
PROFESSIONALISM	35
Professional Behavior Ethical Principles Accountability/Conscientiousness Self-Awareness and Help-Seeking	37 39
INTERPERSONAL AND COMMUNICATION SKILLS	42
Patient- and Family-Centered Communication Patient Counseling and Shared Decision Making Interprofessional and Team Communication Communication within Health Care Systems	44 46
RESOURCES	50

Milestones Supplemental Guide

This document provides additional guidance and examples for the Complex Family Planning Milestones. This is not designed to indicate any specific requirements for each level, but to provide insight into the thinking of the Milestone Work Group.

Included in this document is the intent of each Milestone and examples of what a Clinical Competency Committee (CCC) might expect to be observed/assessed at each level. Also included are suggested assessment models and tools for each subcompetency, references, and other useful information.

Review this guide with the CCC and faculty members. As the program develops a shared mental model of the Milestones, consider creating an individualized guide (Supplemental Guide Template available) with institution/program-specific examples, assessment tools used by the program, and curricular components.

Additional tools and references, including the Milestones Guidebook, Clinical Competency Committee Guidebook, and Milestones Guidebook for Residents and Fellows, are available on the Resources page of the Milestones section of the ACGME website.

	: Complex Procedural Management: Uterine Evacuation ne evacuation for patients with medically complex conditions, including identification,
management, and prevention of risk factors and	
Milestones	Examples
Level 1 Performs uncomplicated procedural uterine evacuations	 Identifies the appropriate venue for termination, e.g., at an outpatient center versus in a hospital Provides appropriate pre-operative and cervical ripening medications and counseling for patients seeking surgical uterine evacuation
Identifies common procedural complications	 Identifies uterine abnormalities, fetal demise, parity, previous uterine surgery, infection, and other risk factors for complications Appropriately uses cervical ripening and uterotonics to prevent complications
Level 2 Independently performs uncomplicated procedural uterine evacuations	Recognizes complex comorbidities including maternal disease (cardiac, renal, autoimmune, infection, etc.), anatomic factors (uterine abnormalities, previous uterine surgery), and fetal factors (demise, multiple gestation, placentation), and manages with hands-on direct supervision
Manages common complications	Recognizes complications including hemorrhage, infection, uterine perforation, cervical laceration, and incomplete procedure/failure with need for intervention, with direct supervision
Level 3 Performs complex procedural uterine evacuations	 Recognizes complex comorbidities as described in Level 2, with guidance Anticipates risk of hemorrhage, infection, or incomplete/failure and applies appropriate risk mitigation (uterotonics, antibiotics, prostaglandin regimen), with guidance
Takes steps to prevent complications, including using ultrasound guidance, in patients with complex conditions	 Appropriately uses steps including cervical ripening and ultrasound guidance to prevent complications, with guidance Recognizes when to include interdisciplinary teams
Level 4 Independently performs complex procedural uterine evacuations	Recognizes and manages complex comorbidities including maternal disease (cardiac, renal, autoimmune, infection, etc.), anatomic factors (uterine abnormalities, previous uterine surgery) and fetal factors (demise, multiple gestation, placentation) independently
Manages complex complications	Manages complications including hemorrhage, infection, uterine perforation, cervical laceration, and incomplete/failed procedure independently
Level 5 Serves as an intra-operative consultant for an obstetric generalist	Provides consultation to other services/physicians regarding complex patients undergoing uterine evacuation

Leads an interdisciplinary team to manage	Coordinates pre-operative preparation with consulting services (maternal fetal medicine,
complex complications	anesthesiology, cardiology, pulmonology, etc.)
Assessment Models or Tools	Clinical case assessment
	Direct observation
	End-of-rotation evaluation
	Medical record audit
	Multisource feedback
Curriculum Mapping	See "Fellowship in Family Planning Curriculum Resources":
	o In "Milestone 6: 1st tri surg PC," see listed resources
	o In Milestones 7: 2nd tri surg PC," see listed resources
Notes or Resources	See resources listed per Curriculum Mapping
	Note: the term procedural is being used in place of surgical.

Overall Intent: To safely provide peri-operative	Patient Care 2: Peri-Procedural Care pain management and cervical preparation and to choose the most appropriate setting for
patient care (i.e., outpatient versus inpatient) Milestones	Examples
Level 1 Identifies the indications and options for cervical preparation	Identifies osmotic dilators, misoprostol, mifepristone, and cervical ripening balloon
Identifies the options for pain management	Discusses oral, intravenous anxiolytics (e.g., lorazepam, midazolam) and pain medications (e.g., non-steroidal anti-inflammatory drugs (NSAIDs), opioids); local anesthetic (e.g., bupivicaine, lidocaine); nonpharmacological techniques (e.g., deep breathing, verbal communication, support person); and recognizes patient factors associated with increased pain during uterine aspiration (e.g., anxiety, age)
Identifies the options for the procedural setting	Identifies outpatient (clinic) versus inpatient (hospital/surgery center)
Level 2 Plans and performs routine cervical preparation	Chooses cervical preparation based on gestational age, cervical exam and parity and can place with guidance
Provides routine pain management	Correctly orders/administers (in appropriate doses) pre-medication, oral anxiolytic, and pain medications; local anesthetic; intravenous (IV) moderate sedation (e.g., fentanyl, midazolam)
Identifies the setting based on the complexity of the procedure	• Identifies patients at risk for complications (e.g., hemorrhage)
Level 3 Plans and performs complex cervical preparation	Anticipates patients at risk for challenging dilation and can choose/place method(s) of cervical preparation with guidance
Takes steps to prevent and manage complications from pain management	 Monitors respiratory, cardiovascular (e.g., vital signs), and consciousness levels during moderate sedation and demonstrates preparedness to provide respiratory support to patients Minimizes systemic absorption of local anesthetic (e.g., aspirate prior to injection, mix anesthetic with vasoconstrictor, dilute with saline, superficial and deep injections)
Independently selects the setting for the procedure	Correctly chooses setting for procedure based on risk factors, history, and anticipated needs
Level 4 Independently plans and performs complex cervical preparation	Identifies patients at risk for challenging dilation and correctly chooses and places method(s) of cervical prep and understands reasoning for choice without guidance

	Provides respiratory support if conscious sedation leads to deep sedation (e.g., ambubag,
	jaw thrust)
	• Knows correct dosages and indications for antidotes (e.g., naloxone, flumazenil)
Manages complex complications from pain	Develops plan for patients with higher tolerance for opioid medications
management	Identifies signs/symptoms of inadvertent intravascular injection of local anesthetic
· · ·	
Identifies when to transfer a patient to a higher	• Identifies procedural complications, accurately estimates blood loss, and can stabilize
level of care	patient for transfer; has plan for further care of patient at higher level of care
Level 5 Develops a protocol for peri-procedural	Develops and implements institutional protocols for sedation with an interdisciplinary team
care	
Assessment Models or Tools	Clinical case assessment
	Direct observation
	End-of-rotation evaluation
	Medical record audit
	Multisource feedback
Curriculum Mapping	See "Fellowship in Family Planning Curriculum Resources":
	o In "Milestone 6: 1st tri surg PC," see listed resources
	∘ In "Milestone 7: 2nd tri surg PC," see listed resources
Notes or Resources	See resources listed per Curriculum Mapping
140tes of 14esources	Note: the term procedural is being used in place of surgical.
	• Note: the term procedural is being used in place of surgical.

Patient Care 3: Complex Medication Management of Uterine Evacuation	
Overall Intent: To safely provide medication uterine evacuation for patients with medically complex conditions, including identification,	
management, and prevention of risk factors and	
Milestones	Examples
Level 1 Provides routine evaluation and management	 Identifies the appropriate venue for termination, e.g., at home versus in a hospital Provides appropriate medications and counseling for patients seeking medication uterine evacuation
Identifies risk factors for complications	 Identifies uterine abnormalities, fetal demise, parity, previous uterine surgery, infection, and other risk factors for complications
Level 2 Evaluates and manages patients with complex comorbidities, with supervision	 Recognizes complex comorbidities including maternal disease (cardiac, renal, autoimmune, infection, etc.), anatomic factors (uterine abnormalities, previous uterine surgery), and fetal factors (demise, multiple gestation, placentation) and manages them, with hands-on direct supervision
Recognizes complications, with supervision	Recognizes complications including hemorrhage, infection, and incomplete / failed procedure with need for surgical intervention, with direct supervision
Level 3 Evaluates and manages patients with complex comorbidities, with guidance	Recognizes complex comorbidities as described in Level 2, with guidance
Anticipates and takes steps to prevent complications, with guidance	Anticipates risk of hemorrhage, infection, or incomplete/failed procedure and applies appropriate risk mitigation (uterotonics, antibiotics, prostaglandin regimen), with guidance
Level 4 Independently evaluates and manages patients with complex comorbidities	 Recognizes and manages complex comorbidities including maternal disease (cardiac, renal, autoimmune, infection, etc.), anatomic factors (uterine abnormalities, previous uterine surgery), and fetal factors (demise, multiple gestation, placentation) independently Provides consultation to other services/physicians regarding complex patients undergoing medication uterine evacuation
Independently identifies and manages complications; anticipates and takes steps to prevent complications	 Manages complications including hemorrhage, infection, incomplete/failed procedure independently Provides prophylactic medications and appropriate pre-procedure evaluation to avoid complications
Level 5 Develops or designs protocols for complex medication management	 Develops and implements institution clinical protocols for medication uterine evacuation Decreases need for further intervention to improve safety
Assessment Models or Tools	Clinical case assessment
	Direct observation
	End-of-rotation evaluation

	Medical record audit Multisource feedback
Curriculum Mapping	See "Fellowship in Family Planning Curriculum Resources:"
	o In "Milestone 4: 1st tri med MK, PC," see listed resources
	o In "Milestone 5: 2nd tri med PC," see listed resources
Notes or Resources	See resources listed per Curriculum Mapping

Patient Care 4: Complex Contraception Provision Overall Intent: To safely provide contraception for patients with medically complex conditions, including identification, management, and	
prevention of risk factors and complications Milestones	Examples
Level 1 Provides contraceptive counseling and initiation for patients without comorbidities	Counsels patients without comorbidities on the range of contraceptive methods using a shared decision making, trauma-informed approach
Provides contraceptive surveillance and management of complications in patients without comorbidities	Counsels on non-contraceptive benefits of contraceptives like reduction in cancer risk, improvement of acne, and reduction of heavy menstrual bleeding; counsels on and manages common adverse effects including hormonal, bleeding, and weight change side effects; counsels on and manages complications such as non-fundal intrauterine device (IUD) and missing IUD strings
Level 2 Provides contraceptive counseling and initiation for patients with complex comorbidities, with supervision	 With supervision, counsels on and initiates contraception for patients with a single complex comorbidity, such as a uterine anomaly, coagulation disorders, cardiovascular conditions, solid organ transplant, end-stage renal disease, and/or patients with human immunodeficiency virus (HIV) and/or epilepsy requiring management of medication interactions; recognizes and counsels on contraindications
Provides contraceptive surveillance and management of complications in patients with complex comorbidities, with supervision	 With supervision, provides surveillance/management of side effects/complications, including irregular bleeding, IUD expulsion, new onset hypertension, worsening of renal disease, and identification of anti-phospholipid syndrome With supervision, provides hysteroscopic removal of embedded IUDs With supervision, removes deep/non-palpable implants
Level 3 Provides contraceptive counseling and initiation for patients with complex comorbidities, with guidance	 After conferring with a faculty member, counsels on and initiates contraception for patients with multiple complex comorbidities, such as uterine anomaly, coagulation disorders, cardiovascular conditions, solid organ transplant, end-stage renal disease, and/or patients with HIV and/or epilepsy requiring management of medication interactions; recognizes and counsels on contraindications
Provides contraceptive surveillance and management of complications in patients with complex comorbidities, with guidance	 After conferring with a faculty member, provides surveillance/management of side effects/complications including irregular bleeding, IUD expulsion, new onset hypertension, worsening of renal disease, and identification of anti-phospholipid syndrome With verbal guidance, provides hysteroscopic removal of embedded IUDs With verbal guidance, removes deep/non-palpable implants
Level 4 Independently provides contraceptive counseling and initiation for patients with complex comorbidities	 Independently counsels on and initiates contraception for patients with multiple complex comorbidities, such as uterine anomaly, coagulation disorders, cardiovascular conditions, solid organ transplant, end-stage renal disease, and patients with HIV and/or epilepsy

	requiring management of medication interactions; recognizes and counsels on contraindications
Independently provides contraceptive surveillance and management of complications in patients with complex comorbidities	 Independently provides surveillance/management of side effects/complications, including irregular bleeding, IUD expulsion, new onset hypertension, worsening of renal disease, and identification of anti-phospholipid syndrome Independently provides hysteroscopic removal of embedded IUDs Independently removes deep/non-palpable implants
Level 5 Provides expert consultation regarding initiation and management of contraception in	Acts as an expert resource to colleagues providing contraception to patients with complex comorbidities
patients with complex comorbidities	Develops and implements institutional protocols for initiation and management of contraception in patients with complex comorbidities
Contributes to the literature regarding	Conducts contraceptive research in patients with complex comorbidities
contraception initiation and management in patients with complex comorbidities	Writes clinical reviews, chapters, modules regarding initiation and management of contraception in patients with complex comorbidities
Assessment Models or Tools	Clinical case assessment
	Direct observation End-of-rotation evaluation
	Medical record audit
	Multisource feedback
Curriculum Mapping	◆ See "Fellowship in Family Planning Curriculum Resources" ○ In "Milestone 3: Contracep PC,: see listed resources
Notes or Resources	 See resources listed per Curriculum Mapping Allen RH, Cwiak CA. Contraception for the Medically Challenging Patient. New York. NY: Springer; 2014. ISBN:978-1493912322.

cesarean scar)	
Milestones	Examples
Level 1 Obtains clinical information pertaining to complex abnormal pregnancy	 Identifies symptoms and signs of abnormal pregnancy and risk factors that contribute to abnormal pregnancy Differentiates various locations of ectopic pregnancy (particularly difficult to manage locations e.g., ovarian, cervical, abdominal, cesarean scar, pregnancy of unknown location)
Level 2 Interprets to ste and imaging to	 Is aware of appropriate laboratory tests and imaging to be ordered Recognizes trend of beta human chorionic gonadotropin (β-HCG) results in various
Level 2 Interprets tests and imaging to accurately diagnose complex abnormal	ectopic pregnancy locales
pregnancy, with supervision	 Identifies sonographic criteria for abnormal pregnancy including pregnancy of unknown location, molar pregnancy, ectopic pregnancy, and anembryonic gestation
Level 3 Manages complex abnormal pregnancy and complications, with guidance	 Identifies treatment approaches (surgical versus medical versus expectant management) for abnormal pregnancy Manages complex treatment of non-tubal ectopic pregnancy including multi-dose methotrexate, intra-sac methotrexate, double balloon, and procedural management Works with teams for management and surveillance of cervical, abdominal, or Caesarean scar pregnancy, with supervision Assists with surgical treatment of abnormal pregnancy with supervision
Level 4 Independently manages complex abnormal pregnancy and complications	• Independently manages complex abnormal pregnancy and complications as described in Level 3
Level 5 Develops or designs protocols for management of complex abnormal pregnancy	 Develops and implements institutional protocols for use of multi-dose methotrexate Develops guidelines for sonographic assessment and diagnosis of failed early pregnancy and anembryonic gestation
Assessment Models or Tools	 Clinical case assessment Direct observation End-of rotation evaluation Medical record audit Multisource feedback
Curriculum Mapping	See "Fellowship in Family Planning Curriculum Resources" o In "Milestone 8: PUL PC," see listed resources
Notes or Resources	See resources listed per Curriculum Mapping

	Patient Care 6: Serving as a Consultant
Overall Intent: To correctly provide consultation for patients with medically complex conditions, including the management of contraception,	
uterine evacuation, and abnormal pregnancies	
Milestones	Examples
Level 1 Triages consult requests	Obtains relevant information and consults attending physician regarding routine
	(contraception for a patient with an organ transplant) and acute consultations (transfer
	patient with pre-term premature rupture of membranes (PROM) at 21 weeks)
Level 2 Provides consultations (to include	Coordinates transfer of care and performs options counseling and consent in patient with
coordination of care) requiring	non-emergent condition, and coordinates/performs surgical management of a patient with
intervention, including complex procedural	pre-term PROM at 21 weeks, with direct attending supervision
options, with supervision	Prioritizes simultaneous consultation requests by order of complexity
Level 3 Provides consultations (to include	Provides overnight consultation on an urgent actively bleeding, non-laboring 18-week
coordination of care) requiring	placental abruption patient on labor and delivery, including operative management and
intervention, including complex procedural	transfer to a critical care setting, with attending guidance
options, with guidance	Arranges post-procedural contraception and surgical follow-up as indicated
Level 4 Independently provides consultations	Provides intra-operative consultation for challenging dilation and curettage (D and C) or
(to include coordination of care) requiring	post-placental IUD placement
intervention, including complex procedural	Provides telephone consultation for outside providers with questions regarding medical
options	abortion regimens, induction for intrauterine fetal death (IUFD), or complex contraception
	patients
	Accepts and manages transfers of care from outpatient abortion providers with
Level E Oversees the consultation presses and	complicated patients or surgical complications
Level 5 Oversees the consultation process and	Establishes interdisciplinary protocols for managing patients with abnormally adherent placents or complicated actoric programmy requiring utering execution.
manages interdisciplinary systems issues affecting patient care	placenta or complicated ectopic pregnancy requiring uterine evacuation • Establishes transfer-of-care protocols for patients from outpatient clinics or smaller
anecting patient care	hospitals requiring transfer to a higher level of care
Assessment Models or Tools	Chart review
Assessment woders or Tools	Direct observation
	Simulation/Mock evaluations
	Solicited feedback from consulting services
Curriculum Mapping	Solicited reedback from consulting services
Notes or Resources	Committee on Ethics of American College of Obstetricians and Gynecologists (ACOG).
	ACOG Committee Opinion Number 365: Seeking and giving consultation. <i>Obstet</i>
	Gynecol. 2007;109(5):1255-60. https://www.acog.org/-
	/media/project/acog/acogorg/clinical/files/committee-opinion/articles/2007/05/seeking-and-
	giving-consultation.pdf. 2021.

 Cunningham FG, Leveno K, Bloom S, et al. Williams Obstetrics. 25th ed. New York: McGraw Hill; 2018. ISBN:978-1259644320. Gershenson DM, Lentz GM, Valea FA, Lobo RA. Comprehensive Gynecology. 8th ed. Philadelphia, PA: Elsevier; 2021. ISBN:978-0323653992.
--

Medical Knowledge 1: Anatomy and Physiology	
Overall Intent: To apply knowledge of reproductive anatomy and physiology to medically complex patients to provide safe contraception and	
abortion care and prevent complications Milestones	Examples
Level 1 Demonstrates fundamental knowledge of normal reproductive physiology	Describes pertinent anatomy including cervical canal and uterine cavity, fallopian tubes, ovaries, and the organs surrounding them, including vascular and neurological supply
Demonstrates fundamental knowledge of normal reproductive anatomy	 Describes genetic, anatomic, and surgical anatomical variations Describes the physiology of the menstrual cycle
Level 2 Demonstrates comprehensive knowledge of reproductive physiologic variations	 Includes anomalies, functional/hormonal hypothalamic-pituitary-ovarian (HPO) axis, and other reasons for anovulation
	Describes concepts of conception, pregnancy maintenance, placenta development, and maternal physiologic adaptations
Demonstrates comprehensive knowledge of reproductive anatomic variations	Draws a spectrum of various abnormalities
Level 3 Integrates comprehensive knowledge of reproductive physiology variations in patients with complex comorbidities	 Reviews evidence to propose options for a patient with cardiovascular comorbidities who needs contraception and treatment for abnormal uterine bleeding Discusses how errors and disorders of the menstrual cycle, conception, pregnancy maintenance, placenta development, and maternal physiologic adaptations can affect the provision of contraception and family planning
Integrates comprehensive knowledge of reproductive anatomic variations in patients with complex comorbidities	Integrates knowledge to consider options for a patient with HIV and uterus didelphys who desires contraception and treatment for abnormal uterine bleeding
Level 4 Applies comprehensive knowledge of reproductive physiology variations to manage patients with complex comorbidities	Applies knowledge to independently manage a patient with cardiovascular disease and Mullerian anomalies who needs contraception and treatment for abnormal uterine bleeding
Applies comprehensive knowledge of reproductive anatomic variations to manage patients with complex comorbidities	Applies knowledge to independently manage a patient with HIV and uterus didelphys who desires contraception and treatment for abnormal uterine bleeding
Level 5 Teaches emerging concepts and develops innovative curricula for reproductive physiology and anatomy	 Contributes to medical education via lectures, texts, etc. Develops curricula for simulation activities for complex IUD insertions
Assessment Models or Tools	Clinical case assessment Direct observation

	Simulation
Curriculum Mapping	See "Fellowship in Family Planning Curriculum Resources"
	o In "Milestone 1: MK," see listed resources
Notes or Resources	See resources listed per Curriculum Mapping
	• Gershenson DM, Lentz GM, Valea FA, Lobo RA. Comprehensive Gynecology. 8th ed.
	Philadelphia, PA: Elsevier; 2021. ISBN:978-0323653992.

Medical Knowledge 2: Pharmacology Overall Intent: To apply pharmacologic knowledge of therapies for contraception to medically complex patients	
Milestones	
Level 1 Demonstrates knowledge of mechanism of action and medication interactions of commonly used hormonal therapies	• Describes commonly used hormonal contraceptives, basic pharmacokinetics and mechanism of action, and the US Medical Eligibility Criteria for Contraceptive Use (US MEC) as a source for candidate selection, common uses, side effects and relative/absolute contraindications to each method
Level 2 Demonstrates comprehensive knowledge of pharmacokinetics and medication interactions of hormonal therapies in patients with complex comorbidities	 Prepares a didactic for more junior learners about the use of hormonal contraceptives in patients with epilepsy; demonstrates the ability to search the literature for studies and systematic reviews to gain knowledge and convey it to learners regarding pharmacokinetics and medical interactions of anti-convulsant drugs and hormonal contraceptives
Level 3 Integrates comprehensive knowledge of pharmacokinetics and medication interactions of hormonal therapies in patients with complex comorbidities	Integrates knowledge of medication interactions while considering contraceptive options for patients with systemic illness, such as epilepsy
Level 4 Applies comprehensive knowledge of pharmacokinetics and medication interactions of hormonal therapies to manage patients with complex comorbidities	Synthesizes the patient's history/physical exam/studies to determine overall medical status and independently manage contraception planning for patients with complex comorbidities
Level 5 Contributes to the literature in pharmacokinetics, mechanism of action, and medication interactions of hormonal therapies	Contributes to medical education via texts or performs basic science or clinical studies to advance understanding of pharmacokinetics, mechanism of action and/or medication interactions of hormonal therapies
Assessment Models or Tools	 Direct observation E-module multiple choice test End-of-rotation evaluation Medical record audit
Curriculum Mapping	See "Fellowship in Family Planning Curriculum Resources":
Notes or Resources	 See resources listed per Curriculum Mapping Jensen JT, Creinin MD. Speroff & Darney's Clinical Guide to Contraception. 6th ed. China: Wolters Kluwer; 2019. ISBN:978-1975107284.

Medical Knowledge 3: Complex Contraception	
Overall Intent: To apply contraceptive knowledge of available methods to medically complex patients to provide appropriate management and avoid complications	
Milestones	Examples
Level 1 Demonstrates awareness of evidence- based guidelines for contraception use	 Identifies evidence-based guidelines for contraceptive use: US MEC, United States Practice Recommendations for Contraceptive Use (US SPR), HHS Office of Population Affairs (OPA), Quality Family Planning (QFP), Society of Family Planning (SFP) Guidelines
Demonstrates awareness of non-contraceptive	
uses of commonly used contraceptive methods	Understands non-contraceptive uses include menstrual control or suppression; management of polycystic ovarian syndrome, anovulation, abnormal uterine bleeding, and/or perimenopause; and ovarian or endometrial cancer prevention
Demonstrates awareness of biopsychosocial	Discourse bissesselves sixteen state of a subsesselve in challenge of the first section of the s
aspects of contraceptive use	 Discusses biopsychosocial aspects of contraception including patient preferences or need for privacy, contraceptive coercion or sabotage, provider bias, human trafficking, and intimate partner violence
Level 2 Demonstrates comprehensive knowledge of evidence-based guidelines for contraception use	Discusses evidence-based guidelines and non-contraceptive uses, with recognition of patient-specific biopsychosocial aspects
Demonstrates comprehensive knowledge of non-contraceptive uses of contraceptive methods	Uses combined oral contraceptives as a means of ovarian cancer prevention in breast cancer gene (BRCA) positive patients
Demonstrates comprehensive knowledge of biopsychosocial aspects of contraceptive use	Provides didactics regarding non-medical aspects of contraception provision, i.e., differential provision based on provider bias
Level 3 Integrates comprehensive knowledge of evidence-based guidelines for contraception use	 Provides contraceptive management for patients without complex medical problems per evidence-based guidelines and non-contraceptive uses, with recognition of patient- specific biopsychosocial aspects
Integrates comprehensive knowledge of non-	
contraceptive uses of contraceptive methods	 Provides patient education and management per evidence-based guidance for extended use for IUD and implant
Integrates comprehensive knowledge of	
biopsychosocial aspects of contraceptive use	Identifies and works to mitigate personal biases in contraception provision
Level 4 Applies comprehensive knowledge of	Provides contraceptive recommendations for patients with complex medical problems
evidence-based guidelines for contraception to	(e.g., severe cardiac disease, diabetes with kidney failure) per evidence-based guidelines
manage patients with complex comorbidities	and non-contraceptive uses, with recognition of patient-specific biopsychosocial aspects

Applies comprehensive knowledge of non- contraceptive uses of contraceptive methods to manage patients with complex comorbidities	Provides education (lectures, grand rounds) and consultation to other services/physicians regarding contraception for patients with complex comorbidities
Applies comprehensive knowledge of biopsychosocial aspects of contraceptive use to manage patients with complex comorbidities	Integrates detection and resource referral of sexual coercion, trafficking or abuse in contraception provision including methods that ensure contraception privacy
Level 5 Contributes to evidence-based guidelines for complex contraception	 Participates in committees for contraceptive guideline development Performs basic science, behavioral, or clinical studies that contribute to contraceptive guideline development
Assessment Models or Tools	 Clinical case assessment Direct observation End-of-rotation evaluation Medical record audit
Curriculum Mapping	 See "Fellowship in Family Planning Curriculum Resources": ○ In "Milestone 2: Contracep MK," see listed resources
Notes or Resources	 See resources listed per Curriculum Mapping Allen RH, Cwiak CA. Contraception for the Medically Challenging Patient. New York. NY: Springer; 2014. ISBN:978-1493912322.

Systems-Based Practice 1: Patient Safety		
Overall Intent: To engage in the analysis and r	Overall Intent: To engage in the analysis and management of patient safety events, including relevant communication with patients,	
families, and health care professionals Milestones	Examples	
Level 1 Demonstrates knowledge of common patient safety events	Lists patient misidentification or medication errors as common patient safety events	
Demonstrates knowledge of how to report patient safety events	 Describes how to report a medication error in your environment Identifies that the interdisciplinary team is part of the safety event review process 	
Level 2 Identifies system factors that lead to patient safety events	Identifies lack of hand sanitizer dispenser at each clinical exam room may lead to increased infection rates	
Reports patient safety events through institutional reporting systems (simulated or actual)	Reports lack of hand sanitizer dispenser at each clinical exam room to the medical director	
Level 3 Participates in analysis of patient safety events (simulated or actual)	Prepares for morbidity and mortality presentations	
Participates in disclosure of patient safety events to patients and their families (simulated or actual)	Through simulation, communicates with patients/families about a surgical error	
Level 4 Conducts analysis of patient safety events and offers error prevention strategies (simulated or actual)	Collaborates with a team to participate in root cause analysis of a surgical error and can effectively communicate with patients/families about those events	
Discloses patient safety events to patients and their families (simulated or actual)	 Explains adverse outcomes (i.e., surgical complication) to patients and family members including a clear explanation of events; addresses their concerns and questions empathetically Participates in a family meeting with risk analysis and the interdisciplinary team after completion of a root cause analysis of a safety event 	
Level 5 Actively engages teams and processes to modify systems to prevent patient safety events	 Assumes a leadership role at the departmental or institutional level for patient safety to define peer review metrics or department dashboard Participates in a juvenile chronic arthritis prep team 	
Role models or mentors others in the disclosure of patient safety events	Leads a simulation for disclosing patient safety events	
Assessment Models or Tools	Assessment of reflection	

	 Direct observation E-module multiple choice tests Global evaluation Multisource feedback Portfolio
	Simulation assessment
Curriculum Mapping	
Notes or Resources	 Institute for Healthcare Improvement. http://www.ihi.org/Pages/default.aspx. 2021. Skochelak SE, Hammoud MM, Lomis KD, et al. [American Medical Association] AMA Education Consortium: Health Systems Science. 2nd ed. Elsevier; 2021. ISBN:9780323694629.

Systems-Based Practice 2: Quality Improvement (QI)	
Overall Intent: To demonstrate the skills necessary to participate in quality improvement	
Milestones	Examples
Level 1 Demonstrates knowledge of basic quality improvement methodologies and metrics	Describes fishbone tool or Plan Do Act Study (PDSA) cycle
Level 2 Describes local quality improvement initiatives	Summarizes protocols to standardize treatment of ectopic pregnancy
Level 3 Participates in an established local quality improvement initiative	Participates in project identifying better throughput in the operating room or office/clinic
Level 4 Demonstrates the skills required to identify, develop, implement, and analyze a quality improvement project	 Participates in the completion of a QI project to improve same day contraceptive provision within the practice, including assessing the problem, articulating a broad goal, developing a Specific, Measurable, Attainable, Relevant, Time-bound (SMART) objective plan, and monitoring progress and challenges
Level 5 Creates, implements, and assesses quality improvement initiatives at the institutional or community level	Initiates and completes a QI project to improve same-day contraceptive provision in collaboration with the county health department and shares results with stakeholders
Assessment Models or Tools	 Assessment of reflection Direct observation E-module multiple choice tests Multisource feedback Portfolio Simulation assessment
Curriculum Mapping	•
Notes or Resources	• Institute for Healthcare Improvement. http://www.ihi.org/Pages/default.aspx . 2021.

Systems-Based Practice 3: System Navigation for Patient-Centered Care	
Overall Intent: To effectively navigate the health care system, including the interdisciplinary team and other care providers; to adapt care to	
a specific patient population to ensure high-quality patient outcomes	
Milestones	Examples
Level 1 Demonstrates knowledge of care coordination	For a patient with nonpalpable implant removal, identifies the interventional radiologist as members of the team
Identifies key elements for safe and effective transitions of care and hand-offs	Lists the essential components of a standardized sign-out checklist and care transition and hand-offs
Level 2 Coordinates care of patients in routine clinical situations effectively utilizing the roles of the interprofessional team members	Coordinates care with the patient's interdisciplinary team at the time of identified need for a complex abortion
Performs safe and effective transitions of care/hand-offs in routine clinical situations	Routinely uses a standardized sign-out checklist for a stable patient during service sign-out
Level 3 Coordinates care of patients in complex clinical situations effectively utilizing the roles of the interprofessional team members	Works to coordinate care for a medically complex, post-procedural patient that will ensure follow-up to care after discharge from the hospital
Performs safe and effective transitions of care/hand-offs in complex clinical situations	Routinely uses a standardized sign-out checklist when transferring a patient to a higher level of care
Level 4 Identifies concerns with current systems and identifies opportunities for improvement	 Presents a case at the morbidity and mortality (M and M) conference demonstrating communication issues between two members of an interdisciplinary team Identifies breakdowns in communication, transitions of care that potentially adversely affect patient outcome, experience, or access to care and addresses the relevant services
Role models and advocates for safe and effective transitions of care/hand-offs within and across health care delivery systems	Prior to going on vacation, proactively informs the covering fellow about a plan of care for a complex family planning patient
Level 5 Analyzes the process of care coordination and leads in the design and implementation of improvements	Develops a communication tree to streamline transfer of complex patients from the outpatient to the inpatient setting
Improves quality of transitions of care within and across health care delivery systems to optimize patient outcomes	Develops and implements institutional protocols for transitioning patients to a higher level of care
Assessment Models or Tools	Direct observation

	 Global assessment Medical record (chart) audit Multisource feedback Observed Structured Clinical Exam (OCSE) Portfolio Review of sign-out tools, use and review of checklists
Curriculum Mapping	•
Notes or Resources	 Centers for Disease Control and Prevention. Population Health Training. https://www.cdc.gov/pophealthtraining/whatis.html. 2021. Kaplan KJ. In pursuit of patient-centered care. <i>Tissue Pathology</i>; 2016. http://tissuepathology.com/2016/03/29/in-pursuit-of-patient-centered-care/#axzz5e7nSsAns. 2021. Skochelak SE, Hammoud MM, Lomis KD, et al. <i>AMA Education Consortium: Health Systems Science</i>. 2nd ed. Elsevier; 2021. ISBN:9780323694629.

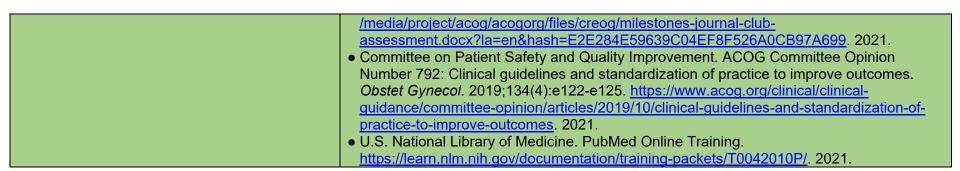
Systems-E	Systems-Based Practice 4: Community and Population Health	
Overall Intent: To effectively navigate the health care system, including the interdisciplinary team and other care providers, to adapt care to		
a specific patient population to ensure high-qua	, V 1	
Milestones	Examples	
Level 1 Demonstrates knowledge of population and community health needs and disparities	 Acknowledges that patients in rural areas may have different needs than urban patients Identifies differences in maternal mortality based on race 	
Demonstrates an awareness of reproductive	Identifies the need for patient advocacy for care	
health care advocacy as a professional responsibility	Demonstrates awareness of professional organizations' legislative priorities (e.g., ACOG, AMA) regarding reproductive health care access	
Level 2 Identifies individual, community, and population health needs and inequities	 Identifies that limited transportation options may be a factor in patients getting to contraception appointments Identifies how patient geography and local legal care restrictions affect patient access to care 	
Identifies individual, community, and population health needs for reproductive health care advocacy	Identifies local limitations to reproductive health care access and advocates for individual patients; understands how community organizations work to improve reproductive health care inequities	
Level 3 Uses local resources effectively to meet	Refers patients to abortion funds to offset the cost of abortion care	
the needs of a patient population and community	Refers minors to judicial bypass resources to obtain abortion care	
Demonstrates knowledge of how national, state, and local policies impact reproductive health care	Demonstrates knowledge of state gestational age, waiting period, ultrasound requirements, and other restrictive laws that affect patient and community access to timely care	
Level 4 Participates in changing and adapting practice to provide for the needs of specific populations	 Assists in implementing protocols for prescribing telehealth medication abortion Works with other healthcare providers to develop an evening clinic for working patients Participates in obtaining institutional interpretation services and culturally aligned materials for diverse patients 	
Participates in advocacy or health policy for reproductive health care	 Participates in advocacy for local, regional, or national legislation Provides outfacing education on complex family planning, including op-eds, letters to the editor, social media, etc. 	
Level 5 Leads innovations and advocates for populations and communities with health care inequities	Leads development of telehealth contraceptive services for a clinic	

Leads advocacy efforts for reproductive health care	Testifies as an expert consultant for local, regional, or national legislation
Assessment Models or Tools	 Direct observation Medical record (chart) audit
	Multisource feedback
	• OSCE
	Quality metrics and goals mined from electronic health records (EHRs)
Curriculum Mapping	See "Fellowship in Family Planning Curriculum Resources":
	○ In "Milestone 12: Policy SBP," see listed resources
Notes or Resources	CDC. Population Health Training. https://www.cdc.gov/pophealthtraining/whatis.html . 2021.
	Kaplan KJ. In Pursuit of Patient-Centered Care. Tissue Pathology; 2016.
	http://tissuepathology.com/2016/03/29/in-pursuit-of-patient-centered-
	care/#axzz5e7nSsAns. 2021.
	• Skochelak SE, Hammoud MM, Lomis KD, et al. AMA Education Consortium: Health
	Systems Science. 2nd ed. Elsevier; 2021. ISBN:9780323694629.

Systems-Based Practice 5: Physician Role in Health Care Systems	
Overall Intent: To understand the physician's role in the complex health care system and how to optimize the system to improve patient care	
and the health system's performance Milestones	Examples
Level 1 Identifies key components of the complex reproductive health care system (e.g., hospital, clinic, finance, personnel, technology)	Understands the impact of health plan coverage or lack thereof on reproductive health services
Describes the role of reimbursement in reproductive health care access, including types of payors	Identifies how payor status affects same day access to contraception and abortion services
Level 2 Describes how components of a complex reproductive health care system are	Explains that improving patient satisfaction impacts patient adherence to recommendations
inter-related, and how this impacts patient care	Thinks through clinical redesign to improve quality; sometimes modifies personal practice to enhance outcomes
Identifies how reimbursement restrictions create barriers to providing reproductive health care	 Takes into consideration patient's insurance coverage when choosing a contraceptive or abortion method Understands the limitations of the Hyde Amendment
Level 3 Discusses how individual practice affects the broader system (e.g., length of stay, readmission rates, clinical efficiency)	Discusses risks and benefits of same-day discharge after complex abortion Understands, accesses, and analyzes own individual performance data
Describes the technical and professional components of billing and identifies relative costs of treatment	 Identifies the current procedural terminology (CPT) codes used for procedures Provides optimal documentation for appropriate coding and billing Navigates funding resources for uninsured or under-insured patients
Level 4 Manages various components of the complex reproductive health care system to	Works collaboratively to improve patient assistance resources for a patient with complex family planning needs and limited resources
provide efficient and effective patient care	Works with a patient navigator for a patient with complex family planning issues
Describes the revenue cycle and productivity measurements (e.g., relative value units)	 Recognizes the multiple, often competing forces, in the health care system (e.g., names systems and providers involved, test ordering, and payment)
Level 5 Advocates for or leads systems change that enhances high-value, efficient, and effective	Works with community or professional organizations to advocate for awareness of reproductive health access
patient care	 Participates in local or state health initiatives Implements a system change process to improve access to care
Assessment Models or Tools	Direct observation

	Medical record (chart) audit
	Patient satisfaction data
	Portfolio
Curriculum Mapping	•
Notes or Resources	Agency for Healthcare Research and Quality (AHRQ). Major Physician Measurement
	Sets. https://www.ahrq.gov/professionals/quality-patient-
	safety/talkingquality/create/physician/measurementsets.html. 2021.
	AHRQ. Measuring the Quality of Physician Care.
	https://www.ahrq.gov/professionals/quality-patient-
	safety/talkingquality/create/physician/challenges.html. 2021.
	American Board of Internal Medicine (ABIM). QI/PI Activities.
	https://www.abim.org/maintenance-of-certification/earning-points/gi-pi-activities/. 2021.
	The Commonwealth Fund. Health System Data Center.
	http://datacenter.commonwealthfund.org/?_ga=2.110888517.1505146611.1495417431-
	1811932185.1495417431#ind=1/sc=1. 2021.
	• Dzau VJ, McClellan MB, McGinnis JM, et al. Vital directions for health and health care:
	Priorities from a National Academy of Medicine initiative. <i>JAMA</i> . 2017;317(14):1461-1470.
	https://nam.edu/vital-directions-for-health-health-care-priorities-from-a-national-academy-
	of-medicine-initiative/. 2021.
	The Kaiser Family Foundation. <u>www.kff.org</u> . 2021.
	• The Kaiser Family Foundation: Topic: Health Reform. https://www.kff.org/topic/health-
	<u>reform/</u> . 2021.

Practice-Based Learning and Improvement 1: Evidence-Based and Informed Practice Overall Intent: To incorporate evidence and patient values into clinical practice	
Milestones	Examples
Level 1 Demonstrates how to access and use available evidence, and incorporate patient preferences and values to the care of routine patients	Understands how to access "Summary Chart of US Medical Eligibility Criteria for Contraceptive Use" Uses systematic reviews of contraceptive methods to inform care of routine patients
Level 2 Articulates clinical questions and elicits patient preferences and values to guide evidence-based care	 In a patient with a fibroid uterus, asks about the impact of fibroids and available treatments on the patient's contraceptive use Understands and appropriately uses clinical practice guidelines in participating in shared decision making
Level 3 Identifies and applies evidence-based best practices, integrated with patient preferences, to the care of complex patients	 Obtains, discusses, and applies evidence for abortion planning for a patient with abnormal uterine bleeding and co-existing hypertension or obesity In a patient with complex medical condition (e.g., lupus), identifies and discusses potential contraception options, and solicits patient perspective Searches and incorporates available evidence and patient's preferences to determine best treatment plan for a patient with a history of multiple Caesarian sections (C-sections)
Level 4 Independently appraises conflicting and uncertain evidence and applies it to guide the care of complex patients	Accesses the primary literature to identify alternative treatments for contraception in a patient with large uterine fibroids
Level 5 Coaches others to critically appraise and apply evidence for complex patients, and/or participates in the development of guidelines Assessment Models or Tools	 Leads clinical teaching on application of best practices in critical appraisal of septic abortion As part of a team, develops a standard protocol for second trimester induction termination Direct observation/clinical evaluations Fresno Test Journal club evaluation Oral or written examinations OSCE Presentation evaluation (rounds or patient care conferences) Research portfolio
Curriculum Mapping Notes or Resources	 Institutional Institutional Review Board (IRB) guidelines Various journal submission guidelines Council on Resident Education in Obstetrics and Gynecology (CREOG). CREOG Milestone Tools Task Force. Journal Club Assessment. https://www.acog.org/-



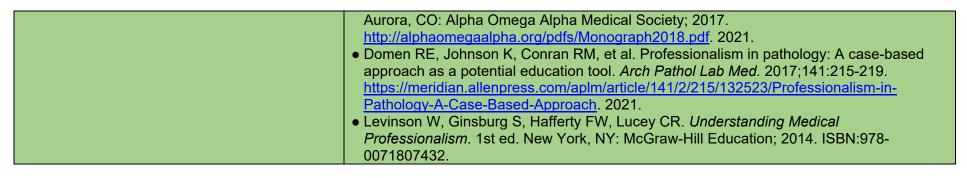
Practice-Based Learning and Improvement 2: Reflective Practice and Commitment to Personal Growth Overall Intent: To seek clinical performance information with the intent to improve care; reflects on all domains of practice, personal interactions, and behaviors, and their impact on colleagues and patients (reflective mindfulness); develop clear objectives and goals for		
improvement in some form of a learning plan		
Milestones	Examples	
Level 1 Identifies gap(s) between expectations and performance	Incorporates evaluations from nursing, patients, peers, and faculty members to identify opportunities for improvement	
Establishes goals for personal and professional development	 Sets a personal practice goal of documenting prophylactic antibiotic use for all surgical patients Establishes a goal to incorporate screening questions for reproductive coercion at all visits 	
Level 2 Analyzes and reflects on the factors that contribute to gap(s) between expectations and performance	Integrates feedback to adjust the documentation of personal practice goals from Level 1 Identifies time management skills as a contributing factor to performance and makes a detailed plan for more timely completion of indicated screening and completion of clinic notes	
Identifies opportunities for performance improvement; designs a learning plan	 When prompted, develops individual education plan to improve their evaluation of contraindications to estrogen-containing contraceptive methods Identifies specific knowledge base deficits and develops a detailed, structured reading plan over a six-month period 	
Level 3 Institutes behavioral change(s) to narrow the gap(s) between expectations and performance	 Using web-based resources, creates a personal curriculum to improve evaluation of reproductive coercion Completes a literature review prior to patient encounters Develops a reminder to review patients' results one week following surgical procedures 	
Integrates practice data and feedback with humility to implement a learning plan	Performs a chart audit to determine the percent of surgical patients documented to receive prophylactic antibiotics and uses results to implement a learning plan	
Level 4 Continuously reflects on remaining gaps and institutes behavioral adjustments to narrow them	 Solicits patient feedback on newly implemented screening tools After patient encounter, debriefs with the attending and other patient care team members to optimize future collaboration in the care of the patient and family 	
Uses performance data to measure the effectiveness of the learning plan and adapts when necessary	Completes a quarterly chart audit to ensure documentation of screening questions/prophylactic antibiotic use Uses patient comments and quality metrics to inform practice changes	
Level 5 Coaches others on reflective practice	 Models practice improvement and adaptability Develops educational module for collaboration with other patient care team members 	

Coaches others in the design and implementation of learning plans	Assists more junior residents and medical students in developing their individualized learning plans
Assessment Models or Tools	 Chart reviews Clinical evaluations Direct observation Multisource feedback Patient care ratings Review of learning plan Semi-annual evaluations
Curriculum Mapping	•
Notes or Resources	 Achilles SL, Reeves MF, Society of Family Planning. Prevention of infection after induced abortion. Contraception. 2011;83(4):295-309. https://www.contraceptionjournal.org/article/S0010-7824(10)00644-X/fulltext. Burke AE, Benson B, Englander R, Carraccio C, Hicks PJ. Domain of competence: Practice-based learning and improvement. Acad Pediatr. 2014;14(2 Suppl):S38-S54.

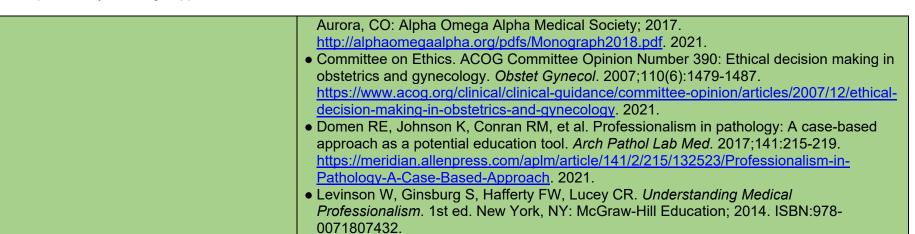
Practice-Based Learning and Improvement 3: Reflective Practice and Commitment to Personal Growth Overall Intent: To seek clinical performance information with the intent to improve care; reflects on all domains of practice, personal interactions, and behaviors, and their impact on colleagues and patients (reflective mindfulness); develop clear objectives and goals for improvement in some form of a learning plan	
Milestones	Examples
Level 1 Identifies areas worthy of scholarly investigation	 Identifies basic principles of study design methodologies and statistical analysis Identifies and critiques key clinical studies in the complex contraception and abortion literature
Level 2 Designs a hypothesis-driven or hypothesis-generating scholarly thesis, under the direction of a research mentor	 Identifies a hypothesis for a fellow-driven thesis in complex contraception or abortion care Completes a review of the literature relevant to the hypothesis and identifies gaps Develops a proposal for studying the hypothesis Acts as principal investigator to implement and complete the study, including statistical analysis, under research mentorship
Level 3 Presents products of scholarly activity at local, regional, or national meetings, and/or submits an abstract to regional, state, or national meetings	 Presents the completed study locally at a department or district meeting Submits an abstract for presentation at a national academic meeting
Level 4 Completes and defends a comprehensive written scholarly thesis that demonstrates advanced research methodology, design, and statistical analysis	 Defends the thesis to a designated research committee Submits a final written manuscript of the thesis to the committee
Level 5 Publishes independent research that has generated new medical knowledge, educational programs, or process improvement	 Submits a manuscript, with the research team as co-authors, for publication Publishes final manuscript
Assessment Models or Tools	 Assessment of quality of presentations and/or research Assessment of quality of publications, protocols, and/or grants Direct observation Portfolio
Curriculum Mapping	
Notes or Resources	 Blome C, Sondermann H, Augustin M. Accepted standards on how to give a medical research presentation: A systematic review of expert opinion papers. <i>GMS Journal for Medical Education</i>. 2017;34(1):Doc11. https://www.ncbi.nlm.nih.gov/pmc/articles/PMC5327661/. 2021. National Cancer Institute (NIH). Clinical Trials Information for Patients and Caregivers. https://www.cancer.gov/about-cancer/treatment/clinical-trials. 2021. Schünemann HJ, Wiercioch W, Brozek J, et al. GRADE Evidence to Decision (EtD) frameworks for adoption, adaption, and de novo development of trustworthy

trials; use statistical methods to properly evaluate results of published research studies; guide other learners or other personnel in laboratory or clinical oncology research; and navigate the interface of basic science with clinical cancer care to facilitate translational research

Professionalism 1: Professional Behavior Overall Intent: To recognize and address lapses in ethical and professional behavior, demonstrates ethical and professional behaviors, and use appropriate resources for managing ethical and professional dilemmas	
Milestones	Examples
Level 1 Identifies and describes potential triggers for professionalism lapses and how to appropriately report them	 Understands the effect on patient care and on professional relationships with respect to repeated tardiness Understands personal stressors such as fatigue may contribute to lapses in professionalism Explains the institutions pathways for reporting lapses in professionalism
Level 2 Demonstrates insight into professional behavior in routine situations and takes responsibility for one's own professionalism lapses	 Respectfully approaches a team member who is late to sign-out about the importance of being on time and explores barriers to timeliness Notifies appropriate supervisor when a team member is repeatedly late to sign-out
Level 3 Demonstrates professional behavior in complex or stressful situations	 Appropriately responds to a patient's distraught family member, following post-abortion hemorrhage Understands inappropriate uses of social media
Level 4 Recognizes situations that may trigger professionalism lapses and intervenes to prevent these in oneself and others	 Actively considers the perspectives of others in stressful situations Models respect for patients and promotes the same from colleagues, when a patient has been waiting an excessively long time to be seen
Level 5 Coaches others when their behavior fails to meet professional expectations	Coaches others when their behavior fails to meet professional expectations and creates a performance improvement plan to prevent recurrence
Assessment Models or Tools	 Direct observation Global evaluation Multisource feedback Oral or written self-reflection Simulation
Curriculum Mapping	See "Fellowship in Family Planning Curriculum Resources":
Notes or Resources	 ABIM Foundation. American Board of Internal Medicine. Medical professionalism in the new millennium: A physician charter. Annals of Internal Medicine. 2002;136(3):243-246. https://annals.org/aim/fullarticle/474090/medical-professionalism-new-millennium-physician-charter. 2021. AMA. Ethics. https://www.ama-assn.org/delivering-care/ethics. 2021. Bynny RL, Paauw DS, Papadakis MA, Pfeil S. Medical Professionalism Best Practices: Professionalism Best Practices: Professionalism in the Modern Era.



	Professionalism 2: Ethical Principles	
Overall Intent: To recognize and address lapses in ethical and professional behavior, demonstrate ethical and professional behaviors, and		
use appropriate resources for managing ethical and professional dilemmas		
Milestones	Examples	
Level 1 Demonstrates knowledge of ethical	Articulates how the principle of "do no harm" applies to a patient during contraception and	
principles	abortion counseling	
Level 2 Analyzes straightforward situations	• Identifies and applies ethical principles involved in informed consent when the patient is	
using ethical principles	unclear of all the risks	
Level 3 Manages ethical conflicts and seeks	Offers contraceptive and abortion counseling, free of coercion, while recognizing own	
guidance when appropriate	limitations, and consistently honoring the patient's choice	
Level 4 Utilizes appropriate resources for	Recognizes and uses ethics consults, literature, risk-management/legal counsel to resolve	
managing and resolving ethical dilemmas and	ethical dilemmas related to abortion provision	
identifies systems issues that contribute to		
ethical conflicts		
Level 5 Addresses systems issues that	Engages stakeholders to address excessive wait times in the clinic to decrease patient and provides freetrations that lead to consider all helpsyline.	
contribute to ethical conflicts or impede their	and provider frustrations that lead to unprofessional behavior	
resolution Assessment Models or Tools	Direct observation	
Assessment woders or Tools	Global evaluation	
	Multisource feedback	
	Oral or written self-reflection	
	Simulation	
Curriculum Mapping	See "Fellowship in Family Planning Curriculum Resources":	
Ournoulain Mapping	o In "Milestone 11: Prof ethics P," see listed resources	
Notes or Resources	ABIM Foundation. American Board of Internal Medicine. Medical professionalism in the	
Trotos di Troddicos	new millennium: A physician charter. <i>Annals of Internal Medicine</i> . 2002;136(3):243-246.	
	https://annals.org/aim/fullarticle/474090/medical-professionalism-new-millennium-	
	physician-charter. 2021.	
	ACOG. Code of Professional Ethics of the American College of Obstetricians and	
	Gynecologists. https://www.acog.org/-/media/project/acog/acogorg/files/pdfs/acog-	
	policies/code-of-professional-ethics-of-the-american-college-of-obstetricians-and-	
	gynecologists.pdf. 2021.	
	AMA. Ethics. https://www.ama-assn.org/delivering-care/ethics . 2021.	
	Bynny RL, Paauw DS, Papadakis MA, Pfeil S. Medical Professionalism Best Practices:	
	Professionalism in the Modern Era. Aurora, CO: Alpha Omega Alpha Medical Society;	
	2017. Medical Professionalism Best Practices: Professionalism in the Modern Era.	



Professionalism 3: Accountability/Conscientiousness Overall Intent: To take responsibility for one's own actions and the impact on patients and other members of the health care team **Milestones Examples** Level 1 Takes responsibility for completion of • Acknowledges that end-of-rotation evaluations were not completed tasks and responsibilities and describes barriers • Responds promptly to reminders from program administrator to complete work hour logs and strategies for timely task completion Level 2 Completes tasks and responsibilities in • Completes administrative tasks such as annual Health Insurance Portability and a timely manner with attention to detail in routine Accountability Act (HIPAA) modules, licensing requirements, etc. by specified due date • Before going out of town, completes tasks in anticipation of lack of computer access while situations traveling • Notifies attending of multiple competing demands on call, appropriately triages tasks, and Level 3 Completes tasks and responsibilities in a timely manner with attention to detail in asks for assistance from other team members as needed complex or stressful situations • In preparation for being out of the office, arranges coverage for assigned clinical tasks on patients and ensures appropriate continuity of care • Takes responsibility for inadvertently omitting key follow-up plans and professionally Level 4 Works with an interdisciplinary team to complete tasks and responsibilities in a timely discusses with the interprofessional team manner Level 5 Coaches team members to ensure • Supervises and mentors residents, assisting with prioritization of clinical tasks in order to achieve completion in safest, most efficient manner optimal patient care, including prioritizing tasks • Works with interdisciplinary team to rectify systems-based issues • Compliance with deadlines and timelines Assessment Models or Tools Direct observation Global evaluations Multisource feedback Self-evaluations and reflective tools Simulation Curriculum Mapping • Code of conduct from /resident/fellow institutional manual Notes or Resources • Expectations of residency program regarding accountability and professionalism

Professionalism 4: Self-Awareness and Help-Seeking Overall Intent: To identify, use, manage, improve, and seek help for personal and professional well-being for self and others **Milestones Examples** Level 1 Recognizes status of personal and • Discusses with preceptor personal response to patient's fetal fatal genetic diagnosis professional well-being and resilience, with • Implements change after mentoring and feedback on missed emotional cues after a challenging patient/family meeting assistance Level 2 Independently recognizes status of • Independently identifies and communicates to supervisor the impact of a personal family personal and professional well-being and tragedy and need for personal time • Recognizes a pattern of missing emotional cues during challenging patient/family resilience meetings and asks for feedback Level 3 Develops a plan to optimize personal • With a mentor, develops a reflective response to deal with personal impact of difficult patient encounters and disclosures and professional well-being and resilience, with • Integrates feedback from the multidisciplinary team to develop a plan for identifying and assistance responding to emotional cues during the next patient/family meeting • Independently identifies ways to manage personal stress Level 4 Independently develops and implements a plan to optimize personal and Self-assesses and seeks additional feedback on skills responding to emotional cues professional well-being and resilience during a family meeting Implements plan to disconnect from work after hours and while on annual leave • Assists in organizational efforts to address clinician well-being after patient **Level 5** Develops local or institutional initiatives diagnosis/prognosis/death to optimize personal and professional well-being and resilience Works with multidisciplinary team to develop a feedback framework for learners around family meetings • Leads system initiatives for personal well-being and maintaining work-life balance **Assessment Models or Tools** Direct observation • Group interview or discussions for team activities Individual interview Institutional online training modules • Self-assessment and personal learning plan **Curriculum Mapping** Notes or Resources • This subcompetency is not intended to evaluate a fellow's well-being. Rather, the intent is to ensure that each fellow has the fundamental knowledge of factors that impact wellbeing, the mechanism by which those factors impact well-being, and available resources and tools to improve well-being. • Local resources, including Employee Assistance Programs • ACGME. "Well-Being Tools and Resources." https://dl.acgme.org/pages/well-being-toolsresources. Accessed 2022.

Hicks, Patricia J., Daniel Schumacher, Susan Guralnick, Carol Carraccio, and Ann E.
Burke. 2014. "Domain of Competence: Personal and Professional Development."
Academic Pediatrics 14(2 Suppl): S80-97.
https://www.sciencedirect.com/science/article/abs/pii/S187628591300332X.

Interpersonal and Comp	nunication Skills 1: Patient- and Family-Centered Communication	
Overall Intent: To deliberately use language and behaviors to form constructive relationships with patients, to identify communication		
barriers including self-reflection on personal biases, and minimize them in the doctor-patient relationships; organize and lead communication		
around shared decision making		
Milestones	Examples	
Level 1 Demonstrates respect and establishes rapport with patients and their families	Introduces self and faculty member, identifies patient and others in the room, and engages all parties in health care discussion with cultural competency; discusses fellow role within the health care team	
Communicates with patients and their families in an understandable and respectful manner	 Identifies need and uses trained interpreters with non-English-speaking patients Uses age-appropriate language when discussing family planning care with adolescent and pediatric patients 	
Level 2 Establishes therapeutic relationships in straightforward encounters	 Avoids medical jargon and restates patient perspective and values when discussing contraception Inquires whether patient needs prescription instructions written in a different language Uses a trauma-informed approach in discussing family planning care and with physical exam and procedures 	
Identifies barriers to effective communication	Recognizes the differences to how patients absorb knowledge, such as the need for handouts with diagrams and pictures and electronic resources and videos to communicate information	
Level 3 Establishes therapeutic relationships in complex encounters	Discusses all treatment options for a patient with ruptured membranes at 18 weeks gestation and incorporates their preferences in developing a shared decision-making care plan	
When prompted, reflects on personal biases while attempting to minimize communication barriers	In a discussion with the faculty member, acknowledges discomfort in caring for a patient with Class 3 obesity and a substance use disorder who needs a second-trimester termination	
Level 4 Facilitates complex discussions specific to patient and family conferences	Continues to engage representative family members with disparate goals in the care of a patient with developmental delay and needs contraception	
Independently recognizes personal biases while attempting to proactively minimize communication barriers	Reflects on personal bias of a patient who seeks abortion for sex selection	
Level 5 Mentors others in situational awareness and critical self-reflection	Leads a discussion group on personal experience of moral distress	

Coaches others in the facilitation of complex conversations	 Develops a residency curriculum on social justice which addresses unconscious bias and how it contributes to health disparities Serves on a hospital bioethics committee
Assessment Models or Tools	 Direct observation Kalamazoo Essential Elements Communication Checklist (Adapted) OSCE Self-assessment including self-reflection exercises Skills needed to Set the state, Elicit information, Give information, Understand the patient, and End the encounter (SEGUE) Standardized patients
Curriculum Mapping	See "Fellowship in Family Planning Curriculum Resources": o In "Milestone 9: Pt centered Communication ICS," see listed resources
Notes or Resources	 Laidlaw A, Hart J. Communication skills: An essential component of medical curricula. Part I: Assessment of clinical communication: AMEE Guide No. 51. <i>Med Teach</i>. 2011;33(1):6-8. https://www.tandfonline.com/doi/abs/10.3109/0142159X.2011.531170?journalCode=imte20.2021. https://www.tandfonline.com/doi/abs/10.3109/0142159X.2011.531170?journalCode=imte20.2021. https://www.tandfonline.com/doi/abs/10.3109/0142159X.2011.531170?journalCode=imte20.2021.

Interpersonal and Communication Skills 2: Patient Counseling and Shared Decision Making Overall Intent: To demonstrate the ability/role to explain treatments and alternatives to patients and help them choose treatment options that best aligns with their preferences as well as their unique cultural and personal beliefs		
Milestones	Examples	
Level 1 Demonstrates basic understanding of informed consent process	 Identifies the components of the informed consent, including the indication for the procedure, alternatives to management, and risks/ benefits of management choices Acknowledges that pre-operative patients need informed consent before undergoing procedures 	
Demonstrates basic understanding of pregnancy options counseling	Identifies the components of the pregnancy options counseling process, including recognition of patient values	
Level 2 Answers questions about a treatment plan, including contraceptive options, with supervision	Discusses all safe and available methods and assesses patient preference, including the option to not use any method, of contraception, with supervision	
Answers questions about pregnancy options, including types of abortion, with supervision	Discusses parenting, adoption, abortion, including medical and procedural methods of abortion, with supervision	
Level 3 Counsels a patient through shared decision-making, including responding to questions about contraceptive options, for non-complex family planning, with guidance	Provides alternative contraceptive methods when providing informed consent to someone planning bilateral tubal surgery, but is unsure about future fertility desires	
Counsels a patient through shared decision- making, including responding to questions about abortion options, for non-complex pregnancies, with guidance	 Counsels patient regarding risks/benefits of risk-reducing salpingectomy Counsels patient with severe anemia about benefits and risks of medical versus procedural abortion 	
Level 4 Independently counsels a patient through shared decision-making, including responding to questions, for complex family planning	For a patient with obesity and a large fibroid uterus, discusses surgical approaches (laparoscopic, laparotomy), risks and benefits to each, and helps determine the safest surgical approach	
Independently counsels a patient through shared decision-making, including responding to questions about abortion options, for complex pregnancies	 Counsels patient with a history of breast cancer regarding risks/ benefits of contraception Counsels patient, along with maternal-fetal medicine, with periviable fetus on management options for her severe preeclampsia 	

Level 5 Provides education to interdisciplinary learners about shared decision-making for contraceptive counseling	Appropriately determines that a patient previously consented for a laparoscopic procedure requires psychiatry evaluation for decision making capacity
Provides education to interdisciplinary learners about shared decision-making for pregnancy options counseling	Provides a lecture to family medicine and nursing colleagues about pregnancy options counseling and values clarification
Assessment Models or Tools	Chart, stimulated recall
	Direct observation
	Global assessment
	Medical record (chart) audit
	Multisource feedback
	Simulation
Curriculum Mapping	See "Fellowship in Family Planning Curriculum Resources":
	○ In "Milestone 9: Pt centered Communication ICS," see listed resources
Notes or Resources	• Alston C, Berger Z, Brownlee S, et al. Shared Decision-Making Strategies for Best Care:
	Patient Decision Aids. Washington, DC: NAM Perspectives; 2014.
	https://nam.edu/perspectives-2014-shared-decision-making-strategies-for-best-care-
	patient-decision-aids/. 2021.
	• Elwyn G, Frosch D, Thomson R, et al. Shared decision making: A model for clinical
	practice. <i>J Gen Intern Med</i> . 2012;27(10):1361-1367.
	https://www.ncbi.nlm.nih.gov/pmc/articles/PMC3445676/. 2021.

Notes or Resources

Interpersonal and Communication Skills 3: Interprofessional and Team Communication Overall Intent: To effectively communicate with the health care team, including consultants, in both straightforward and complex situations **Milestones Examples** • Receives consult request for a patient with heart transplant who desires an abortion, asks Level 1 Understands and respects the roles of interprofessional and multidisciplinary team clarifying questions politely, and expresses gratitude for the consult • Acknowledges the contribution of each member of the health care team to the patient, members acknowledging personal bias in soliciting input • Acknowledges the need for consult • Sends a message in the EHR to the cardiologist to request records regarding a patient Level 2 Solicits insights from and uses language who had a heart transplant and desires an abortion that values all interprofessional and • Documents in the medical record the collaboration with the cardiologist multidisciplinary team members • Consistently uses inclusive language such as "colleague," and respects the input of all members of the team (nurses, nurse practitioners, physician assistants, residents, etc.) • Uses recommendations of the cardiologist in preparing for the abortion procedure **Level 3** Integrates contributions from the interprofessional and multidisciplinary team • Uses closed-loop communication with team members including cardiology and members into the care plan anesthesiology to prepare for an abortion under anesthesia Level 4 Prevents and mediates conflict among • Demonstrates active listening with all team members during patient rounds • Initiates a pre-operative discussion among anesthesiology and cardiology to prevent perithe interprofessional and multidisciplinary team members operative complications • Devises a clear discharge plan with all team members • Mediates conflict resolution between different members of the health care team, solicits **Level 5** Fosters a culture of open communication and effective teamwork within other team member's opinions when making clinical decisions the interprofessional and multidisciplinary team • Meets with cardiology and anesthesiology in the weeks that follow to discuss how the case could have gone more smoothly Assessment Models or Tools Direct observation Global assessment Medical record (chart) audit Multi-source feedback Simulation Curriculum Mapping • See "Fellowship in Family Planning Curriculum Resources": o In "Milestone 10: Comm w pt care teams ICS," see listed resources

• Braddock CH, Edwards KA, Hasenberg NM, Laidley TL, Levinson W. Informed decision making in outpatient practice: Time to get back to basics. *JAMA*. 1999;282:2313-2320.

https://jamanetwork.com/journals/jama/fullarticle/192233. 2021.

- Dehon E, Simpson K, Fowler D, Jones A. Development of the faculty 360. *MedEdPORTAL*. 2015;11:10174. https://www.mededportal.org/doi/10.15766/mep-2374-8265.10174. 2021.
- Fay D, Mazzone M, Douglas L, Ambuel B. A validated, behavior-based evaluation instrument for family medicine residents. *MedEdPORTAL*. 2007;3:622. https://www.mededportal.org/doi/10.15766/mep_2374-8265.622. 2021.
- François, J. Tool to assess the quality of consultation and referral request letters in family medicine. *Can Fam Physician*. 2011;57(5):574–575. https://www.ncbi.nlm.nih.gov/pmc/articles/PMC3093595/. 2021.
- Green M, Parrott T, Cook G. Improving your communication skills. *BMJ.* 2012;344:e357 https://www.bmj.com/content/344/bmj.e357. 2021.
- Henry SG, Holmboe ES, Frankel RM. Evidence-based competencies for improving communication skills in graduate medical education: A review with suggestions for implementation. *Med Teach*. 2013;35(5):395-403.
 https://www.tandfonline.com/doi/abs/10.3109/0142159X.2013.769677?journalCode=imte2
 2021.
- Lane JL, Gottlieb RP. Structured clinical observations: A method to teach clinical skills with limited time and financial resources. *Pediatrics*. 2000;105:973-977. https://pubmed.ncbi.nlm.nih.gov/10742358/. 2021.
- Roth CG, Eldin KW, Padmanabhan V, Freidman EM. Twelve tips for the introduction of emotional intelligence in medical education. *Med Teach*. 2018;21:1-4. https://www.tandfonline.com/doi/abs/10.1080/0142159X.2018.1481499?journalCode=imte20. 2021.

Interpersonal and Communication Skills 4: Communication within Health Care Systems **Overall Intent:** To effectively communicate using a variety of methods **Milestones Examples** • Fills in all elements of a documentation template with the most up-to-date information Level 1 Accurately records information in the patient record available Safeguards patients' personal health information Shreds patient list after rounds; avoids talking about patients in the elevator Level 2 Demonstrates organized diagnostic and • Creates accurate, original notes without extraneous information and concisely therapeutic reasoning through notes in the summarizes the assessment and plan • Documents clinical reasoning in an accurate and organized manner that supports the patient record treatment plan Documents required data in formats specified by • Uses documentation templates, smart-phrases, and clinical smart sets institutional, state, or national policy **Level 3** Reports diagnostic and therapeutic Concisely documents complex clinical thinking reasoning concisely and efficiently in the patient record • Calls patient or sends electronic request to have nursing staff contact patient immediately Selects direct and indirect forms of about potentially critical test results communication based on context • Ensures documentation is consistently accurate, organized, and concise, and frequently **Level 4** Communicates clearly, concisely, timely, and in an organized written form, incorporates anticipatory guidance including anticipatory guidance Demonstrates written or verbal communication Notes are exemplary and used as an example when teaching learners that serves as an example for others to follow **Level 5** Models feedback to improve others' • Leads a task force established by the hospital QI committee to develop a plan to improve written communication house staff hand-off checklists Guides local or institutional communication • Participates in a committee to examine community emergency response systems policies and procedures including obstetric emergencies • Participates in a committee to improve clinical notes, including terminology, billing compliance, conciseness, and inclusion of all required elements Assessment Models or Tools Direct observation Medical record (chart) audit Multisource feedback

	Review of sign out-tools, use and review of checklists
Curriculum Mapping	See "Fellowship in Family Planning Curriculum Resources":
	o In "Milestone 10: Comm w pt care teams ICS," see listed resources
Notes or Resources	Bierman JA, Hufmeyer KK, Liss DT, Weaver AC, Heiman HL. Promoting responsible
	electronic documentation: Validity evidence for a checklist to assess progress notes in the
	electronic health record. <i>Teach Learn Med.</i> 2017;29(4):420-432.
	https://www.tandfonline.com/doi/full/10.1080/10401334.2017.1303385. 2021.
	Haig KM, Sutton S, Whittington J. SBAR: A shared mental model for improving
	communication between clinicians. <i>Jt Comm J Qual Patient Saf.</i> 2006;32(3):167-175.
	https://www.jointcommissionjournal.com/article/S1553-7250(06)32022-3/fulltext. 2021.
	• Starmer AJ, Spector ND, Srivastava R, et al. I-pass, a mnemonic to standardize verbal
	handoffs. <i>Pediatrics</i> . 2012;129.2:201-204.
	https://pediatrics.aappublications.org/content/129/2/201.long?sso=1&sso_redirect_count=
	1&nfstatus=401&nftoken=00000000-0000-0000-
	00000000000&nfstatusdescription=ERROR%3a+No+local+token. 2021.

Available Milestones Resources

Milestones 2.0: Assessment, Implementation, and Clinical Competency Committees Supplement, 2021 - https://meridian.allenpress.com/jgme/issue/13/2s

Milestones Guidebooks: https://www.acgme.org/milestones/resources/

- Assessment Guidebook
- Clinical Competency Committee Guidebook
- Clinical Competency Committee Guidebook Executive Summaries
- Implementation Guidebook
- Milestones Guidebook

Milestones Guidebook for Residents and Fellows: https://www.acgme.org/residents-and-fellows/ fellows/

- Milestones Guidebook for Residents and Fellows
- Milestones Guidebook for Residents and Fellows Presentation
- Milestones 2.0 Guide Sheet for Residents and Fellows

Milestones Research and Reports: https://www.acgme.org/milestones/research/

- Milestones National Report, updated each fall
- Milestones Predictive Probability Report, updated each fall
- Milestones Bibliography, updated twice each year

Developing Faculty Competencies in Assessment courses - https://www.acgme.org/meetings-and-educational-activities/courses-and-workshops/developing-faculty-competencies-in-assessment/

Assessment Tool: Direct Observation of Clinical Care (DOCC) - https://dl.acgme.org/pages/assessment

Assessment Tool: Teamwork Effectiveness Assessment Module (TEAM) - https://team.acgme.org/

Improving Assessment Using Direct Observation Toolkit - https://dl.acgme.org/pages/acgme-faculty-development-toolkit-improving-assessment-using-direct-observation

Remediation Toolkit - https://dl.acgme.org/courses/acgme-remediation-toolkit

Learn at ACGME has several courses on Assessment and Milestones - https://dl.acgme.org/