

Accreditation Council for Graduate Medical Education

MILESTONES

REPORT 2024

Preventive Medicine (Aerospace Medicine)

Sonia Sangha, MPH
Sudarshan Kondur, MS
Hina Shah, BA
Kenji Yamazaki, PhD
Alex Lekdee, MS, MBA
Laura Edgar, EdD, CAE
Sean O. Hogan, PhD

EXECUTIVE SUMMARY

Since 2013, the Milestones have allowed for continuous tracking of skill and competence development of resident and fellow physicians throughout their graduate medical education (GME) program(s). The Milestones were designed to assist residency and fellowship programs in developing highly competent physicians and meet the 21st-century health care needs of the public. The report is a snapshot of Milestones ratings for the second half of the reporting period..

Osteopathic Recognition Milestones

For the second year, this report displays box plots for programs that use the Osteopathic Recognition Milestones. Osteopathic Recognition emerged from a collaborative agreement among the ACGME, American Osteopathic Association (AOA), and American Association of Colleges of Osteopathic Medicine (AACOM) as part of the transition to a single GME accreditation system. Launched in 2015, Osteopathic Recognition is available to ACGME-accredited programs that integrate Osteopathic Principles and Practice into the program's curriculum and demonstrate substantial compliance with the ACGME Osteopathic Recognition Requirements. The Osteopathic Recognition Milestones were first published in August 2015. The Osteopathic Recognition Committee (previously called the Osteopathic Principles Committee) first conferred Osteopathic Recognition in November 2015, allowing recognized programs to designate osteopathic residents/ fellows and report Osteopathic Recognition Milestones in the ACGME Accreditation Data System (ADS). The 2.0 version of these Milestones was published in August 2021, with implementation in July 2022. See the Osteopathic Recognition section of the ACGME website for more resources.

Specialties that had a program(s) with Osteopathic Recognition during the 2023-2024 academic year:

Anesthesiology

Orthopaedic Surgery

Dermatology

Otolaryngology – Head and Neck Surgery

Diagnostic Radiology

Pediatrics

• Emergency Medicine

• Physical Medicine and Rehabilitation

• Family Medicine

Plastic Surgery

• Internal Medicine

Psychiatry

Neurological Surgery

Surgery

Neurology

Urology

· Obstetrics and Gynecology

• Internal Medicine-Pediatrics

Summary of Findings

1) Across all specialties, the number of subcompetencies assessed is provided (including Osteopathic Recognition). The ACGME accredited 13,393 programs across 146 specialties and subspecialties, while providing education and training for 162,644 residents and fellows, during the 2023-2024 academic year. An important note about a change reflected in this year's update: The number of accredited specialties and subspecialties is lower than it was in the past; this is because multidisciplinary subspecialties were counted multiple times. The ACGME's Accreditation Standards and the data teams determined that 146 more accurately reflects the number of specialties and subspecialties we accredit.

- 2) Across all specialties, box plots show the mean and median of Milestones ratings, as well as the variance, in general attainment across years.
- 3) Overall rates of straight-lining appear to be the same as in previous years.

The ACGME website includes many resources to help understand the purpose and effective use of the Milestones and Milestones ratings. These include the *Milestones Guidebook*, the *Milestones Guidebook* for *Residents and Fellows*, and Milestones FAQs, as well as the *Assessment Guidebook*, the *Implementation Guidebook*, and the *Clinical Competency Committee Guidebook*, all accessible on the **Resources page** of the Milestones section of the ACGME website.

Intended Audience

The intended audience for this report includes program directors and members of programs' Clinical Competency Committees (CCCs); leaders within specialty societies who oversee the development of national curricula; members of the ACGME Review and Recognition Committees who oversee accreditation and recognition of individual programs; and the residents, fellows, and faculty members in these programs. Other stakeholders who may benefit from this report include specialty boards, designated institutional officials (DIOs), policymakers, and the public.

TABLE OF CONTENTS

(Click any category below to advance to a specific table)

| How to Use These Findings | |
|---|----------------|
| | |
| Table 1 - Purpose and Function of Milestones | |
| Methods | |
| Overarching Themes | |
| References | (|
| Table 2 - Number of Subcompetencies by Specialty | 1 |
| Table 3 - Number of Residents/Fellows by Year in Program | 10 |
| Table 4 - Rate of Straight-Lining (June 2023) | 2 ⁻ |
| Figure 1: Key to Box Plots | 20 |
| Table 121- Preventive Medicine (Aerospace Medicine) MILESTONES DATA BOX PLOTS | 28 |

A Note on Specialty and Subspecialty Names

In this report, specialty and subspecialty names align with the way they appear in the specialty-specialty-specific Program Requirements and in the Milestones documents; these names may differ from how they appear in the Accreditation Data System and ACGME Data Resource Book.

HOW TO USE THESE FINDINGS

As can be seen in the data, there is a wide range of attainment across Milestones. This variation is likely due to differences in curriculum and/or assessment practices. This should be viewed as welcome news, as it is a signal the Milestones data are providing useful information to drive continuous quality improvement (CQI) in GME. Since the launch of the Milestones initiative in 2013, numerous validity studies have been performed to understand the strengths and weaknesses while informing ongoing improvements (Milestones Bibliography 2023). Multiple research studies informed the creation of Milestones 2.0 for every specialty. More recently, studies have shown that when controlling for program variation (Park et al. 2024; Ekpenyong et al. 2022; Hamstra et al. 2019), there are correlations between Milestones assessments near the point of graduation and early-career patient care outcomes (Smith et al. 2024), and outcomes in terms of patients' satisfaction with their physicians (Han et al. 2023).

All ACGME-accredited specialties/subspecialties implemented Milestones 2.0 by the end of the 2023-2024 academic year. To learn more about the adoption dates for Milestones 2.0 by specialty, see the Completed Specialties and Subspecialties and Effective Dates found on the **Milestones Overview** page of the ACGME website. To learn more about how Milestones are developed and their intended purpose, see the Milestones Guidebook found on the **Milestone Resources page** of the ACGME website.

The table below provides some specific purposes and functions of the Milestones organized by stakeholder groups.

Table 1 – Purpose and Function of Milestones

CONSTITUENCY OR STAKEHOLDER PURPOSE/FUNCTION Residents and Fellows Provide a descriptive, developmental roadmap for education and training within a specialty or subspecialty • Increase transparency of performance requirements · Encourage informed self-directed assessment and self-directed learning • Facilitate better feedback • Facilitate development of individualized learning plans by residents and fellows · Guide curriculum and assessment tool development and improvements Residency and Fellowship Programs • Provide meaningful framework for the CCC (e.g., help create shared mental model) • Provide more explicit expectations of residents and fellows • Enhance opportunity for early identification of struggling learners • Early identification of advanced learners and the need to continuously challenge them ACGME and the Public • Accountability - report at an aggregated national level on competency outcomes • Build community for evaluation and research, with focus on CQI Certification Boards · Enable ongoing research to improve certification processes

METHODS

Every six months, the ACGME receives more than 3.8 million Milestones ratings of more than 162,000 learners from residency and fellowship programs in more than 140 specialties and subspecialties across the US, including Puerto Rico and the District of Columbia. The box plots reported in the following pages summarize these data.

OVERARCHING THEMES

Examining the dataset in terms of gradual progression of competence shows that during the 2023-2024 academic year:

- Generally, across all specialties/subspecialties and all programs, learners show progressive attainment of milestones across time in their program;
- 2) Not all residents/fellows reach Level 4, which is an educational goal and not a requirement or mandate, by the time of graduation; and,
- 3) Each specialty/subspecialty shows variation in attainment of the specific milestones.

Research to date suggests the following possible reasons for these findings:

- 1) Meaningful differences in actual performance;
- Differences in the complexity of the Milestones competency language as written for a particular specialty or subspecialty;
- Differences in understanding and interpretation of the Milestones, especially for the non-Patient Care (PC) and Medical Knowledge (MK) Milestones;
- 4) Differences in clinical exposure in specific competencies of some residents/fellows in some programs;
- 5) Differences in the quality of assessment methods;
- 6) Differences in the types of assessment methods used to show attainment of a particular milestone;
- 7) Differences in the combinations of assessment tools used in a program of assessment; and,
- 8) Differences in CCC processes and approaches for determining milestone attainment.

Of course, many other factors may be at play, and these are the subject of ongoing research. The data should only be reported in the context of interpretive statements and assumptions relevant to the particular stakeholder group, (i.e., DIOs, program directors, residents/fellows, the public). It is important to remember that the Milestones are designed for use as formative assessments to be used in the spirit of CQI, and that Level 4 is an educational goal and not a requirement or mandate. To fully interpret and understand the results of Milestones analyses and validity studies, there must also be full awareness of the consequences, with appropriate diligence in providing context for proper interpretation of any rating result (Hubley and Zumbo 2011).

Straight-Lining Ratings

Straight-lining ratings are defined as a string of identical Milestones ratings for an individual learner across all subcompetencies. In the original vision of the ACGME's current accreditation model, it was assumed that performance across subcompetencies would vary based on contextual factors, curricular design, content of each subcompetency, and psychometric item response theory. For example, a learner would not necessarily be expected to have exactly the same ratings for the milestones in Patient Care, Interpersonal and Communication Skills, and Systems-Based Practice during a given six-month period. Accurate detection of true variation in ratings among subcompetencies would theoretically be useful for targeted feedback to each learner.

Method: The rate of straight-lining was calculated as follows: if any resident's or fellow's string of Milestone ratings was identical across all subcompetencies, the resident or fellow was assigned a value of "1;" otherwise, "0." The table provides the percentage of residents or fellows nationally who were assigned a value of "1" (meaning they had received the same rating for all their milestones).

Interpretation: Nationally, the ACGME is working to understand whether this straight-lining effect represents a true reflection of resident competence, or if CCCs may have difficulty in interpreting the specificity of each subcompetency for other reasons within local contexts (e.g., difficulty obtaining valid and defensible ratings through lack of resources). If a program notes high rates of straight-lining, it would be important for the program director and CCC to reflect on the causes and whether such a Milestones profile is an accurate assessment of the program's residents or fellows. Of note, it is theoretically possible that an individual learner could be assigned identical milestone ratings across all subcompetencies (e.g., straight-lining for Milestones in Level 4 can be a valid rating pattern for the senior-most residents who, at the time of graduation, have truly achieved Level 4 in all subcompetencies).

While all specialties and subspecialties have adopted the 2.0 version of their Milestones, this transition does not appear to have affected the overall rate of straight-lining at the national level. These issues continue to be the subject of ongoing qualitative studies with collaborators from various specialties and subspecialties.

Milestones 2.0

In response to the feedback received and research completed to date, the Milestones language has now been revised across most specialties and subspecialties to make it easier for program directors to understand and implement locally. Additionally, Milestones language was harmonized across specialties and subspecialties, for the competencies of Professionalism, Interpersonal and Communication Skills, Systems-Based Practice, and Practice-Based Learning and Improvement (Edgar, Roberts, and Holmboe 2018; Edgar et al. 2018).

Limitations

While the interpretations and conclusions that can be drawn from the data presented in this report are based on a single point in time (June 2024), trends for stability in the data patterns for academic year-end since June 2014 have recently been examined for the earliest reporting specialties and subspecialties. Most of the Milestones data show signs of stability across this period, which lends greater confidence to the potential interpretations and conclusions that can be drawn from them.

Future Directions

The Milestones data show interesting patterns of variation that require further research to understand their full implications. In the meantime, caution should be exercised in how these results are interpreted and communicated to various stakeholders.

Acknowledgments

The authors wish to thank the program directors for their valuable insights, as well as the various stakeholder groups to whom preliminary versions of these results have been presented over past years.

Contact Us:

milestones@acgme.org

REFERENCES

- Batalden, Paul, David Leach, Susan Swing, Hubert Dreyfus, and Stuart Dreyfus. 2002. "General Competencies, and Accreditation in Graduate Medical Education." *Health Affairs* 21: 103-111. doi: 10.1377/hlthaff.21.5.103.
- Bodenheimer, T., and C. Sinsky. 2014. "From Triple to Quadruple Aim: Care of the Patient Requires Care of the Provider." *Annals of Family Medicine* 12 (6): 573-576. doi:10.1370/afm.1713
- Edgar, Laura, Sydney Roberts, Eric S. Holmboe. 2018. "Milestones 2.0: A Step Forward." *Journal of Graduate Medical Education* 10 no. 3 (June): 367-369. doi: 10.4300/JGME-D-18-00372.1. PMID: 29946411; PMCID: PMC6008021.
- Edgar, Laura, Sydney Roberts, Nicholas A. Yaghmour, A. Leep Hunderfund, Stan J. Hamstra, Lisa Conforti, and Eric S. Holmboe. 2018. "Competency Crosswalk: A Multispecialty Review of the Accreditation Council for Graduate Medical Education Milestones Across Four Competency Domains." Academic Medicine 9; no. 37, (July):1035-1041. doi: 10.1097/ACM.0000000000002059. PMID: 29166350.
- Ekpenyong, Andem, Laura Edgar, LuAnn Wilkerson, and Eric S. Holmboe. 2022. "A Multispecialty Ethnographic Study of Clinical Competency Committees (CCCs)." *Medical Teacher* 44 (11): 1228-1236. doi: 10.1080/0142159X.2022.2072281. PMID: 35635737.
- Ericsson, K. Anders 2007. "An Expert-Performance Perspective of Research on Medical Expertise: The Study of Clinical Performance." *Medical Education* 41 (12): 1124-30. doi: 10.1111/j.1365-2923.2007.02946.x.
- Hamstra, Stanley J., Kenji Yamazaki, Melissa A. Barton, Sally A. Santen, Michael S. Beeson, and Eric S. Holmboe. 2019. "A National Study of Longitudinal Consistency in ACGME Milestone Ratings by Clinical Competency Committees: Exploring an Aspect of Validity in the Assessment of Residents' Competence." Academic Medicine 94 (10): 1522-1531. doi: 10.1097/ACM.000000000002820. PMID: 31169540; PMCID: PMC6760653.
- Hodges, B.D. 2010. "A Tea-Steeping or i-Doc Model for Medical Education?" *Academic Medicine* 85 no. 9 (September Supplement): S34-S44.
- Hubley, A.M. and B.D. Zumbo. 2011. "Validity and the Consequences of Test Interpretation and Use." *Social Indicators Research* 103: 219-230.
- Institute of Medicine (IOM). 2014. Graduate Medical Education that Meets the Nation's Health Needs. Washington, DC: The National Academies Press.
- McGaghie, W.C., J.H. Barsuk, and D.B. Wayne. 2017. "The Promise and Challenge of Mastery Learning." *Advances in Medical Education and Practice* 22; no. 8, (June): 393-394. doi: 10.2147/AMEP.S141073. PMID: 28790876; PMCID: PMC5489053.
- Messick S. 1989. "Validity." In *Educational Measurement, Third Edition*, edited by R.L. Linn, 13-103. New York: American Council on Education and Macmillan.
- Milestones Bibliography December 2022. Accessed at: https://www.acgme.org/milestones/research/
- Nasca, Thomas J. 2015. "Professionalism and Its Implications for Governance and Accountability of Graduate Medical Education in the United States." *Journal of the American Medical Association* 313 (18): 1801-2.

- Nasca, Thomas J., Ingrid Philibert, Timothy Brigham, and T.C. Flynn. 2012. "The Next Accreditation System: Rationale and Benefits." *New England Journal of Medicine* 366: 1051-1056.5.
- Park, Yoon Soo, Michael S. Ryan, Sean O. Hogan, et al. "Transition to Residency: National Study of Factors Contributing to Variability in Learner Milestones Ratings in Emergency Medicine and Family Medicine."

 Academic Medicine 98 (11S): S123-S132. doi: 10.1097/ACM.000000000005366. PMID: 37983405.
- Pusic, M.V., K. Boutis, R. Hatala, and D.A. Cook. 2015. "Learning Curves in Health Professions Education." Academic Medicine 90, no. 8 (August): 1034-42. doi: 10.1097/ACM.000000000000081. PMID: 25806621.
- Smith, Brigitte K., Kenji Yamazaki, Ara Tekian, et al. 2024. "Accreditation Council for Graduate Medical Education Milestone Training Ratings and Surgeons' Early Outcomes." *JAMA Surgery* 159 (5): 546-552. doi: 10.1001/jamasurg.2024.0040. PMID: 38477914. PMCID: PMC10938242.
- Sullivan, G., D. Simpson, T, Cooney, and E. Beresin. 2013. "A Milestone in the Milestones Movement: The *JGME* Milestones Supplement." *Journal of Graduate Medical Education* (March Supplement): 1-4.

Table 2 – Number of Subcompetencies by Specialty

| | | Nu | mber of | Subcor | npeten | cies | |
|--|-------|----|---------|--------|--------|------|-----|
| Specialty/Subspecialty Name | Total | PC | MK | SBP | PBLI | PROF | ICS |
| Allergy and Immunology | 19 | 4 | 3 | 4 | 2 | 3 | 3 |
| Anesthesiology | 23 | 10 | 2 | 3 | 2 | 3 | 3 |
| Anesthesiology (Osteopathic Recognition) | 7 | 2 | 1 | 1 | 1 | 1 | 1 |
| Adult Cardiothoracic Anesthesiology | 23 | 7 | 5 | 3 | 2 | 3 | 3 |
| Critical Care Medicine (multidisciplinary) | 19 | 5 | 2 | 3 | 2 | 3 | 4 |
| Obstetric Anesthesiology | 20 | 5 | 2 | 3 | 3 | 3 | 4 |
| Pain Medicine (multidisciplinary) | 21 | 6 | 2 | 3 | 3 | 4 | 3 |
| Pediatric Anesthesiology | 20 | 7 | 2 | 3 | 2 | 3 | 3 |
| Pediatric Cardiac Anesthesiology | 21 | 7 | 3 | 3 | 2 | 3 | 3 |
| Regional Anesthesiology and Acute Pain Medicine | 17 | 3 | 3 | 3 | 2 | 3 | 3 |
| Colon and Rectal Surgery | 27 | 13 | 2 | 3 | 2 | 4 | 3 |
| Dermatology | 21 | 8 | 2 | 3 | 2 | 3 | 3 |
| Dermatology (Osteopathic Recognition) | 7 | 2 | 1 | 1 | 1 | 1 | 1 |
| Dermatopathology (multidisciplinary) | 19 | 4 | 3 | 4 | 2 | 3 | 3 |
| Micrographic Surgery and Dermatologic Oncology | 18 | 4 | 2 | 4 | 2 | 3 | 3 |
| Pediatric Dermatology | 21 | 5 | 2 | 3 | 3 | 4 | 4 |
| Emergency Medicine | 22 | 8 | 2 | 4 | 2 | 3 | 3 |
| Emergency Medicine (Osteopathic Recognition) | 7 | 2 | 1 | 1 | 1 | 1 | 1 |
| Emergency Medical Services | 19 | 4 | 2 | 5 | 2 | 3 | 3 |
| Medical Toxicology (multidisciplinary) | 22 | 4 | 5 | 5 | 2 | 3 | 3 |
| Pediatric Emergency Medicine (multidisciplinary) | 24 | 9 | 2 | 4 | 2 | 4 | 3 |
| Sports Medicine (multidisciplinary) | 20 | 6 | 3 | 3 | 2 | 3 | 3 |
| Undersea and Hyperbaric Medicine (multidisciplinary) | 22 | 4 | 4 | 5 | 3 | 3 | 3 |
| Family Medicine | 19 | 5 | 2 | 4 | 2 | 3 | 3 |
| Family Medicine (Osteopathic Recognition) | 7 | 2 | 1 | 1 | 1 | 1 | 1 |
| Clinical Informatics (multidisciplinary) | 21 | 2 | 2 | 3 | 5 | 5 | 4 |
| Geriatric Medicine (multidisciplinary) | 22 | 6 | 2 | 4 | 2 | 4 | 4 |
| Hospice and Palliative Medicine (multidisciplinary) | 20 | 4 | 3 | 4 | 2 | 3 | 4 |
| Sports Medicine (multidisciplinary) | 20 | 6 | 3 | 3 | 2 | 3 | 3 |
| Sports Medicine (multidisciplinary, Osteopathic Recognition) | 7 | 2 | 1 | 1 | 1 | 1 | 1 |
| Internal Medicine | 21 | 6 | 3 | 3 | 2 | 4 | 3 |
| Internal Medicine (Osteopathic Recognition) | 7 | 2 | 1 | 1 | 1 | 1 | 1 |
| Adult Congenital Heart Disease | 19 | 5 | 2 | 3 | 2 | 3 | 4 |
| Advanced Heart Failure and Transplant Cardiology | 21 | 5 | 5 | 3 | 2 | 3 | 3 |
| Cardiovascular Disease | 17 | 4 | 2 | 3 | 2 | 3 | 3 |
| Clinical Cardiac Electrophysiology | 24 | 9 | 4 | 3 | 2 | 3 | 3 |
| Clinical Informatics (multidisciplinary) | 21 | 2 | 2 | 3 | 5 | 5 | 4 |
| Critical Care Medicine | 19 | 4 | 2 | 4 | 2 | 3 | 4 |
| Endocrinology, Diabetes, and Metabolism | 19 | 6 | 2 | 3 | 2 | 3 | 3 |
| Gastroenterology | 22 | 7 | 4 | 3 | 2 | 3 | 3 |
| Geriatric Medicine (multidisciplinary) | 22 | 6 | 2 | 4 | 2 | 4 | 4 |
| Hematology and Medical Oncology | 22 | 5 | 4 | 5 | 2 | 3 | 3 |

Table 2 - Number of Subcompetencies by Specialty

| | | Nu | mber of | Subco | mpeten | cies | |
|---|-------|----|---------|-------|--------|------|-----|
| Specialty/Subspecialty Name | Total | PC | MK | SBP | PBLI | PROF | ICS |
| Infectious Disease | 23 | 3 | 6 | 5 | 2 | 4 | 3 |
| Interventional Cardiology | 17 | 3 | 3 | 3 | 2 | 3 | 3 |
| Medical Oncology | 21 | 5 | 3 | 5 | 2 | 3 | 3 |
| Nephrology | 22 | 7 | 3 | 4 | 2 | 3 | 3 |
| Pulmonary Disease | 19 | 4 | 2 | 4 | 2 | 3 | 4 |
| Pulmonary Disease and Critical Care Medicine | 20 | 5 | 2 | 4 | 2 | 3 | 4 |
| Rheumatology | 21 | 6 | 3 | 3 | 2 | 4 | 3 |
| Sleep Medicine (multidisciplinary) | 18 | 4 | 2 | 3 | 2 | 3 | 4 |
| Transplant Hepatology | 16 | 3 | 2 | 3 | 2 | 3 | 3 |
| Medical Genetics and Genomics | 17 | 3 | 3 | 3 | 2 | 3 | 3 |
| Clinical Biochemical Genetics | 19 | 4 | 2 | 5 | 2 | 3 | 3 |
| Laboratory Genetics and Genomics | 19 | 4 | 2 | 5 | 2 | 3 | 3 |
| Medical Biochemical Genetics | 16 | 3 | 2 | 3 | 2 | 3 | 3 |
| Molecular Genetic Pathology (multidisciplinary) | 22 | 3 | 4 | 6 | 3 | 3 | 3 |
| Neurological Surgery | 20 | 8 | 2 | 3 | 3 | 2 | 2 |
| Neurology | 27 | 12 | 2 | 4 | 2 | 3 | 4 |
| Clinical Neurophysiology | 28 | 9 | 5 | 4 | 2 | 3 | 5 |
| Epilepsy | 24 | 7 | 3 | 4 | 2 | 3 | 5 |
| Neurocritical Care (multidisciplinary) | 24 | 6 | 4 | 4 | 2 | 3 | 5 |
| Neuroendovascular Intervention | 20 | 3 | 4 | 5 | 2 | 3 | 3 |
| Neurodevelopmental Disabilities | 32 | 10 | 5 | 6 | 2 | 5 | 4 |
| Neuromuscular Medicine (multidisciplinary) | 27 | 10 | 4 | 4 | 2 | 3 | 4 |
| Vascular Neurology | 25 | 5 | 7 | 4 | 2 | 3 | 4 |
| Child Neurology | 26 | 10 | 4 | 3 | 2 | 3 | 4 |
| Nuclear Medicine | 22 | 5 | 5 | 4 | 2 | 3 | 3 |
| Obstetrics and Gynecology | 32 | 14 | 2 | 6 | 2 | 4 | 4 |
| Obstetrics and Gynecology (Osteopathic Recognition) | 7 | 2 | 1 | 1 | 1 | 1 | 1 |
| Complex Family Planning | 25 | 6 | 3 | 5 | 3 | 4 | 4 |
| Gynecologic Oncology | 27 | 5 | 8 | 4 | 3 | 3 | 4 |
| Maternal-Fetal Medicine | 26 | 5 | 4 | 6 | 3 | 4 | 4 |
| Reproductive Endocrinology and Infertility | 22 | 3 | 5 | 4 | 3 | 3 | 4 |
| Urogynecology and Reconstructive Pelvic Surgery | 28 | 7 | 8 | 3 | 3 | 3 | 4 |
| Ophthalmology | 20 | 6 | 3 | 3 | 2 | 3 | 3 |
| Ophthalmic Plastic and Reconstructive Surgery | 17 | 4 | 2 | 3 | 2 | 3 | 3 |
| Orthopaedic Surgery | 20 | 7 | 2 | 3 | 2 | 3 | 3 |
| Orthopaedic Surgery (Osteopathic Recognition) | 7 | 2 | 1 | 1 | 1 | 1 | 1 |
| Adult Reconstructive Orthopaedic Surgery | 18 | 5 | 2 | 3 | 2 | 3 | 3 |
| Foot and Ankle Orthopaedic Surgery | 21 | 6 | 4 | 3 | 2 | 3 | 3 |
| Hand Surgery (multidisciplinary) | 20 | 5 | 4 | 3 | 2 | 3 | 3 |
| Musculoskeletal Oncology | 18 | 3 | 2 | 3 | 3 | 3 | 4 |
| Orthopaedic Sports Medicine | 18 | 5 | 2 | 3 | 2 | 3 | 3 |
| Orthopaedic Surgery of the Spine | 19 | 6 | 2 | 3 | 2 | 3 | 3 |
| Orthopaedic Trauma | 21 | 5 | 5 | 3 | 2 | 3 | 3 |

Table 2 - Number of Subcompetencies by Specialty

| | | Nu | mber of | Subcor | npeten | cies | |
|--|-------|----|---------|--------|--------|------|-----|
| Specialty/Subspecialty Name | Total | PC | мк | SBP | PBLI | PROF | ICS |
| Pediatric Orthopaedic Surgery | 23 | 6 | 6 | 3 | 2 | 3 | 3 |
| Osteopathic Neuromusculoskeletal Medicine | 18 | 5 | 2 | 3 | 2 | 3 | 3 |
| Otolaryngology - Head and Neck Surgery | 23 | 9 | 3 | 3 | 2 | 3 | 3 |
| Otolaryngology - Head and Neck Surgery (Osteopathic Recognition) | 7 | 2 | 1 | 1 | 1 | 1 | 1 |
| Neurotology | 19 | 5 | 3 | 3 | 2 | 3 | 3 |
| Pediatric Otolaryngology | 19 | 6 | 2 | 3 | 2 | 3 | 3 |
| Pathology (Anatomic and Clinical) | 21 | 6 | 2 | 5 | 2 | 3 | 3 |
| Blood Banking/Transfusion Medicine | 23 | 4 | 6 | 5 | 2 | 3 | 3 |
| Chemical Pathology | 19 | 4 | 2 | 5 | 2 | 3 | 3 |
| Clinical Informatics (multidisciplinary) | 21 | 2 | 2 | 3 | 5 | 5 | 4 |
| Cytopathology | 21 | 6 | 2 | 5 | 2 | 3 | 3 |
| Forensic Pathology | 19 | 2 | 3 | 5 | 2 | 3 | 4 |
| Hematopathology | 23 | 4 | 6 | 5 | 2 | 3 | 3 |
| Medical Microbiology | 21 | 3 | 4 | 6 | 2 | 3 | 3 |
| Neuropathology | 20 | 4 | 3 | 5 | 2 | 3 | 3 |
| Pediatric Pathology | 19 | 4 | 2 | 5 | 2 | 3 | 3 |
| Selective Pathology (Focused Anatomic) | 19 | 4 | 2 | 5 | 2 | 3 | 3 |
| Selective Pathology (Focused Clinical) | 17 | 2 | 2 | 5 | 2 | 3 | 3 |
| Selective Pathology (Surgical) | 19 | 4 | 2 | 5 | 2 | 3 | 3 |
| Pediatrics | 22 | 5 | 2 | 6 | 2 | 4 | 3 |
| Adolescent Medicine | 25 | 6 | 2 | 6 | 2 | 4 | 5 |
| Child Abuse Pediatrics | 28 | 6 | 2 | 7 | 3 | 4 | 6 |
| Clinical Informatics (multidisciplinary) | 21 | 2 | 2 | 3 | 5 | 5 | 4 |
| Developmental-Behavioral Pediatrics | 24 | 5 | 4 | 6 | 2 | 4 | 3 |
| Neonatal-Perinatal Medicine | 26 | 8 | 2 | 6 | 2 | 4 | 4 |
| Pediatric Cardiology | 23 | 4 | 3 | 6 | 2 | 4 | 4 |
| Pediatric Critical Care Medicine | 23 | 5 | 2 | 6 | 2 | 4 | 4 |
| Pediatric Emergency Medicine (multidisciplinary) | 24 | 9 | 2 | 4 | 2 | 4 | 3 |
| Pediatric Endocrinology | 24 | 5 | 3 | 6 | 2 | 4 | 4 |
| Pediatric Gastroenterology | 24 | 7 | 2 | 6 | 2 | 4 | 3 |
| Pediatric Hematology/Oncology | 25 | 5 | 4 | 6 | 2 | 4 | 4 |
| Pediatric Hospital Medicine | 21 | 3 | 2 | 7 | 2 | 4 | 3 |
| Pediatric Infectious Diseases | 26 | 5 | 6 | 6 | 2 | 4 | 3 |
| Pediatric Nephrology | 26 | 9 | 2 | 6 | 2 | 4 | 3 |
| Pediatric Pulmonology | 21 | 4 | 2 | 6 | 2 | 4 | 3 |
| Pediatric Rheumatology | 25 | 7 | 3 | 6 | 2 | 4 | 3 |
| Pediatric Transplant Hepatology | 20 | 6 | 3 | 3 | 2 | 3 | 3 |
| Sports Medicine (multidisciplinary) | 20 | 6 | 3 | 3 | 2 | 3 | 3 |
| Physical Medicine and Rehabilitation | 24 | 8 | 2 | 4 | 2 | 5 | 3 |
| Brain Injury Medicine (multidisciplinary) | 23 | 6 | 3 | 4 | 2 | 5 | 3 |
| Neuromuscular medicine | 27 | 10 | 4 | 4 | 2 | 3 | 4 |
| Pediatric Rehabilitation Medicine | 24 | 8 | 2 | 4 | 2 | 5 | 3 |

Table 2 - Number of Subcompetencies by Specialty

| | | Nu | mber of | Subco | mpeten | cies | |
|---|-------|----|---------|-------|--------|------|-----|
| Specialty/Subspecialty Name | Total | PC | MK | SBP | PBLI | PROF | ICS |
| Spinal Cord Injury Medicine | 23 | 5 | 3 | 4 | 2 | 5 | 4 |
| Sports Medicine (multidisciplinary) | 20 | 6 | 3 | 3 | 2 | 3 | 3 |
| Plastic Surgery - Independent | 22 | 7 | 5 | 3 | 2 | 3 | 2 |
| Craniofacial Surgery | 18 | 4 | 4 | 3 | 2 | 3 | 2 |
| Hand Surgery (multidisciplinary) | 20 | 5 | 4 | 3 | 2 | 3 | 3 |
| Plastic Surgery - Integrated | 22 | 7 | 5 | 3 | 2 | 3 | 2 |
| Public Health and General Preventive Medicine | 20 | 4 | 5 | 3 | 3 | 3 | 2 |
| Undersea and Hyperbaric Medicine | 22 | 4 | 4 | 5 | 3 | 3 | 3 |
| Preventive Medicine (Aerospace Medicine) | 20 | 6 | 2 | 4 | 2 | 3 | 3 |
| Preventive Medicine (Occupational Medicine) | 21 | 6 | 3 | 4 | 2 | 3 | 3 |
| Preventive Medicine (Public Health and General Preventive Medicine) | 20 | 4 | 5 | 3 | 3 | 3 | 2 |
| Psychiatry | 21 | 6 | 4 | 3 | 2 | 3 | 3 |
| Addiction Medicine (multidisciplinary) | 16 | 2 | 3 | 3 | 2 | 3 | 3 |
| Addiction Psychiatry | 17 | 3 | 3 | 3 | 2 | 3 | 3 |
| Child and Adolescent Psychiatry | 23 | 7 | 5 | 3 | 2 | 3 | 3 |
| Consultation-Liaison Psychiatry | 16 | 3 | 2 | 3 | 2 | 3 | 3 |
| Forensic Psychiatry | 17 | 3 | 2 | 4 | 2 | 4 | 2 |
| Geriatric Psychiatry | 20 | 5 | 3 | 4 | 2 | 3 | 3 |
| Radiation Oncology | 21 | 8 | 2 | 3 | 2 | 3 | 3 |
| Diagnostic Radiology | 24 | 4 | 4 | 8 | 2 | 3 | 3 |
| Abdominal Radiology | 20 | 3 | 2 | 7 | 2 | 3 | 3 |
| Musculoskeletal Radiology | 22 | 3 | 3 | 8 | 2 | 3 | 3 |
| Neuroendovascular Intervention | 20 | 3 | 4 | 5 | 2 | 3 | 3 |
| Neuroradiology | 21 | 4 | 2 | 7 | 2 | 3 | 3 |
| Nuclear Radiology | 20 | 3 | 3 | 6 | 2 | 3 | 3 |
| Pediatric Radiology | 20 | 2 | 3 | 7 | 2 | 3 | 3 |
| Interventional Radiology - Independent | 24 | 5 | 3 | 7 | 2 | 4 | 3 |
| Interventional Radiology - Integrated | 31 | 6 | 6 | 10 | 2 | 4 | 3 |
| Surgery | 18 | 4 | 2 | 3 | 2 | 4 | 3 |
| Surgery (Osteopathic Recognition) | 7 | 2 | 1 | 1 | 1 | 1 | 1 |
| Complex General Surgical Oncology | 23 | 7 | 4 | 3 | 3 | 3 | 3 |
| Pediatric Surgery | 25 | 11 | 3 | 3 | 2 | 3 | 3 |
| Surgical Critical Care | 25 | 10 | 3 | 4 | 2 | 3 | 3 |
| Vascular Surgery - Independent | 28 | 8 | 5 | 6 | 2 | 4 | 3 |
| Vascular Surgery - Integrated | 28 | 8 | 5 | 6 | 2 | 4 | 3 |
| Thoracic Surgery - Independent | 23 | 8 | 3 | 3 | 2 | 4 | 3 |
| Congenital cardiac surgery | 17 | 3 | 2 | 3 | 2 | 4 | 3 |
| Thoracic Surgery - Integrated | 24 | 9 | 3 | 3 | 2 | 4 | 3 |
| Urology | 20 | 6 | 2 | 3 | 2 | 3 | 4 |
| Urogynecology and Reconstructive Pelvic Surgery (multidisciplinary) | 28 | 7 | 8 | 3 | 3 | 3 | 4 |

Table 2 - Number of Subcompetencies by Specialty

| | | Nu | mber of | Subcor | npetend | cies | | | | |
|---|--|----|---------|--------|---------|------|---|--|--|--|
| Specialty/Subspecialty Name | /Subspecialty Name Total PC MK SBP PBLI PROF ICS | | | | | | | | | |
| Pediatric Urology | 21 | 6 | 3 | 3 | 2 | 3 | 4 | | | |
| Transitional Year | 19 | 6 | 2 | 3 | 2 | 3 | 3 | | | |
| Transitional Year (Osteopathic Recognition) | 7 | 2 | 1 | 1 | 1 | 1 | 1 | | | |
| Internal Medicine-Pediatrics | 43 | 11 | 5 | 9 | 4 | 8 | 6 | | | |

Note: PC - Patient Care and Procedural Skills PBLI - Practice-Based Learning and Improvement

MK - Medical Knowledge PROF - Professionalism

SBP - Systems-Based Practice ICS - Interpersonal and Communication Skills

Table 3 – Number of Residents/Fellows by Year in Program

| | | | Re | sident/I | Fellow Y | ear | | |
|---|--------|--------|--------|----------|----------|-----|---|---|
| Specialty/Subspecialty Name | Total | 1 | 2 | 3 | 4 | 5 | 6 | 7 |
| Allergy and Immunology | 330 | 166 | 164 | | | | | |
| Anesthesiology | 7,497 | 1,626 | 2,031 | 1,954 | 1,886 | | | |
| Anesthesiology (Osteopathic Recognition) | 29 | 7 | 7 | 8 | 7 | | | |
| Adult Cardiothoracic Anesthesiology | 262 | 262 | | | | | | |
| Critical Care Medicine (multidisciplinary) | 204 | 204 | | | | | | |
| Obstetric Anesthesiology | 54 | 54 | | | | | | |
| Pain Medicine (multidisciplinary) | 422 | 422 | | | | | | |
| Pediatric Anesthesiology | 167 | 167 | | | | | | |
| Pediatric Cardiac Anesthesiology | 14 | 14 | | | | | | |
| Regional Anesthesiology and Acute Pain Medicine | 87 | 87 | | | | | | |
| Colon and Rectal Surgery | 110 | 110 | | | | | | |
| Dermatology | 1,639 | 558 | 542 | 536 | 3 | | | |
| Dermatology (Osteopathic Recognition) | 15 | 5 | 5 | 5 | | | | |
| Dermatopathology (multidisciplinary) | 69 | 69 | | | | | | |
| Micrographic Surgery and Dermatologic Oncology | 95 | 95 | | | | | | |
| Pediatric Dermatology | 25 | 25 | | | | | | |
| Emergency Medicine (Three-Year Programs) | 7,024 | 2,435 | 2,319 | 2,270 | | | | |
| Emergency Medicine (Four-Year Programs) | 2,609 | 672 | 659 | 645 | 633 | | | |
| Emergency Medicine (Four-Year Programs) (Osteopathic Recognition) | 124 | 28 | 30 | 35 | 31 | | | |
| Emergency Medical Services | 111 | 111 | | | | | | |
| Medical Toxicology (multidisciplinary) | 105 | 55 | 50 | | | | | |
| Pediatric Emergency Medicine (multidisciplinary) | 151 | 60 | 49 | 42 | | | | |
| Sports Medicine (multidisciplinary) | 16 | 16 | | | | | | |
| Undersea and Hyperbaric Medicine (multidisciplinary) | 13 | 13 | | | | | | |
| Family Medicine | 15,023 | 5,225 | 4,990 | 4,808 | | | | |
| Family Medicine (Osteopathic Recognition) | 1,749 | 572 | 606 | 571 | | | | |
| Clinical Informatics (multidisciplinary) | 23 | 12 | 11 | | | | | |
| Geriatric Medicine (multidisciplinary) | 45 | 45 | | | | | | |
| Hospice and Palliative Medicine (multidisciplinary) | 496 | 496 | | | | | | |
| Sports Medicine (multidisciplinary) | 303 | 303 | | | | | | |
| Sports Medicine (multidisciplinary, Osteopathic Recognition) | 12 | 12 | | | | | | |
| Internal Medicine | 33,007 | 12,748 | 10,376 | 9,883 | | | | |
| Internal Medicine (Osteopathic Recognition) | 386 | 136 | 130 | 120 | | | | |
| Adult Congenital Heart Disease | 30 | 20 | 10 | | | | | |
| Advanced Heart Failure and Transplant Cardiology | 86 | 86 | | | | | | |
| Cardiovascular Disease | 3,612 | 1,272 | 1,214 | 1,126 | | | | |
| Clinical Cardiac Electrophysiology | 342 | 183 | 159 | | | | | |
| Clinical Informatics (multidisciplinary) | 74 | 47 | 27 | | | | | |
| Critical Care Medicine | 376 | 209 | 167 | | | | | |
| Endocrinology, Diabetes, and Metabolism | 745 | 386 | 359 | | | | | |
| Gastroenterology | 2,039 | 729 | 675 | 635 | | | | |

Table 3 – Number of Residents/Fellows by Year in Program

| | Resident/Fellow Year | | | | | | | | | | | |
|---|----------------------|-------|-------|-------|-------|-----|-----|-----|--|--|--|--|
| Specialty/Subspecialty Name | Total | 1 | 2 | 3 | 4 | 5 | 6 | 7 | | | | |
| Gastroenterology (Gastroenterology/Transplant Hepatology Pathway) | 27 | | 8 | 19 | | | | | | | | |
| Geriatric Medicine (multidisciplinary) | 264 | 264 | | | | | | | | | | |
| Hematology and Medical Oncology | 2,197 | 784 | 721 | 692 | | | | | | | | |
| Infectious Disease | 841 | 429 | 412 | | | | | | | | | |
| Interventional Cardiology | 377 | 377 | | | | | | | | | | |
| Nephrology | 904 | 479 | 425 | | | | | | | | | |
| Pulmonary Disease | 58 | 32 | 26 | | | | | | | | | |
| Pulmonary Disease and Critical Care Medicine | 2,366 | 838 | 796 | 732 | | | | | | | | |
| Rheumatology | 579 | 290 | 289 | | | | | | | | | |
| Sleep Medicine (multidisciplinary) | 229 | 229 | | | | | | | | | | |
| Transplant Hepatology | 49 | 49 | | | | | | | | | | |
| Medical Genetics and Genomics | 62 | 34 | 28 | | | | | | | | | |
| Clinical Biochemical Genetics | 10 | 6 | 4 | | | | | | | | | |
| Laboratory Genetics and Genomics | 84 | 38 | 46 | | | | | | | | | |
| Medical Biochemical Genetics | 14 | 14 | | | | | | | | | | |
| Molecular Genetic Pathology (multidisciplinary) | 58 | 58 | | | | | | | | | | |
| Neurological Surgery | 1,615 | 244 | 251 | 238 | 221 | 228 | 217 | 216 | | | | |
| Neuroendovascular Intervention (multidisciplinary) | 3 | 3 | | | | | | | | | | |
| Neurology | 3,717 | 734 | 1,056 | 1,006 | 921 | | | | | | | |
| Clinical Neurophysiology | 148 | 148 | | | | | | | | | | |
| Epilepsy | 155 | 155 | | | | | | | | | | |
| Neurocritical Care (multidisciplinary) | 173 | 86 | 87 | | | | | | | | | |
| Neuroendovascular Intervention (multidisciplinary) | 5 | 3 | 2 | | | | | | | | | |
| Neurodevelopmental Disabilities | 33 | 10 | 7 | 7 | 9 | | | | | | | |
| Neuromuscular Medicine (multidisciplinary) | 96 | 96 | | | | | | | | | | |
| Vascular Neurology | 207 | 207 | | | | | | | | | | |
| Child Neurology | 493 | 157 | 169 | 167 | | | | | | | | |
| Nuclear Medicine | 85 | 47 | 17 | 21 | | | | | | | | |
| Obstetrics and Gynecology | 6,088 | 1,578 | 1,545 | 1,485 | 1,480 | | | | | | | |
| Obstetrics and Gynecology (Osteopathic Recognition) | 68 | 17 | 18 | 16 | 17 | | | | | | | |
| Complex Family Planning | 58 | 29 | 29 | | | | | | | | | |
| Female Pelvic Medicine and Reconstructive Surgery (multidisciplinary) | 168 | 61 | 56 | 51 | | | | | | | | |
| Gynecologic Oncology | 248 | 90 | 81 | 77 | | | | | | | | |
| Maternal-Fetal Medicine | 434 | 152 | 146 | 136 | | | | | | | | |
| Reproductive Endocrinology and Infertility | 173 | 59 | 55 | 59 | | | | | | | | |
| Ophthalmology | 1,769 | 210 | 523 | 525 | 511 | | | | | | | |
| Ophthalmic plastic and reconstructive surgery | 5 | 3 | 2 | | | | | | | | | |
| Orthopaedic Surgery | 4,544 | 947 | 926 | 899 | 898 | 874 | | | | | | |
| Orthopaedic Surgery (Osteopathic Recognition) | 89 | 18 | 19 | 17 | 18 | 17 | | | | | | |
| Adult Reconstructive Orthopaedic Surgery | 53 | 53 | | | | | | | | | | |
| Foot and Ankle Orthopaedic Surgery | 18 | 18 | | | | | | | | | | |

Table 3 – Number of Residents/Fellows by Year in Program

| | | | Re | sident/f | ellow Y | ear | | |
|--|-------|-------|-------|----------|---------|-----|---|---|
| Specialty/Subspecialty Name | Total | 1 | 2 | 3 | 4 | 5 | 6 | 7 |
| Hand Surgery (multidisciplinary) | 163 | 163 | | | | | | |
| Musculoskeletal Oncology | 16 | 16 | | | | | | |
| Orthopaedic Sports Medicine | 216 | 216 | | | | | | |
| Orthopaedic Surgery of the Spine | 26 | 26 | | | | | | |
| Orthopaedic Trauma | 19 | 19 | | | | | | |
| Pediatric Orthopaedic Surgery | 35 | 35 | | | | | | |
| Osteopathic Neuromusculoskeletal Medicine | 84 | 17 | 23 | 44 | | | | |
| Otolaryngology - Head and Neck Surgery | 1,840 | 386 | 379 | 358 | 367 | 350 | | |
| Otolaryngology - Head and Neck Surgery (Osteopathic Recognition) | 25 | 5 | 5 | 5 | 5 | 5 | | |
| Neurotology | 39 | 23 | 16 | | | | | |
| Pediatric Otolaryngology | 44 | 44 | | | | | | |
| Pathology (Anatomic and Clinical) | 2,365 | 638 | 645 | 589 | 493 | | | |
| Blood Banking/Transfusion Medicine | 47 | 47 | | | | | | |
| Clinical Informatics (multidisciplinary) | 23 | 14 | 9 | | | | | |
| Chemical Pathology | 2 | 2 | | | | | | |
| Cytopathology | 107 | 107 | | | | | | |
| Forensic Pathology | 62 | 62 | | | | | | |
| Hematopathology | 126 | 126 | | | | | | |
| Medical Microbiology | 9 | 9 | | | | | | |
| Neuropathology | 60 | 31 | 29 | | | | | |
| Pediatric Pathology | 17 | 17 | | | | | | |
| Selective Pathology (Focused Anatomic) | 105 | 105 | | | | | | |
| Selective Pathology (Focused Clinical) | 2 | 2 | | | | | | |
| Selective Pathology (Surgical) | 88 | 88 | | | | | | |
| Pediatrics | 9,709 | 3,386 | 3,269 | 3,054 | | | | |
| Adolescent Medicine | 98 | 41 | 36 | 21 | | | | |
| Child Abuse Pediatrics | 59 | 19 | 24 | 16 | | | | |
| Clinical Informatics (multidisciplinary) | 31 | 16 | 15 | | | | | |
| Developmental-Behavioral Pediatrics | 111 | 40 | 35 | 36 | | | | |
| Neonatal-Perinatal Medicine | 859 | 299 | 283 | 277 | | | | |
| Pediatric Cardiology | 496 | 179 | 161 | 156 | | | | |
| Pediatric Critical Care Medicine | 627 | 236 | 203 | 188 | | | | |
| Pediatric Emergency Medicine (multidisciplinary) | 471 | 169 | 163 | 139 | | | | |
| Pediatric Endocrinology | 235 | 87 | 78 | 70 | | | | |
| Pediatric Gastroenterology | 342 | 122 | 114 | 106 | | | | |
| Pediatric Hematology/Oncology | 483 | 171 | 157 | 155 | | | | |
| Pediatric Hospital Medicine | 211 | 117 | 94 | | | | | |
| Pediatric Infectious Diseases | 187 | 64 | 65 | 58 | | | | |
| Pediatric Nephrology | 151 | 54 | 41 | 56 | | | | |
| Pediatric Pulmonology | 198 | 68 | 72 | 58 | | | | |
| Pediatric Rheumatology | 103 | 32 | 36 | 35 | | | | |
| Pediatric Transplant Hepatology | 13 | 13 | | | | | | |

Table 3 – Number of Residents/Fellows by Year in Program

| | | | Re | sident/l | Fellow Y | ear | | |
|---|-------|-------|-------|----------|----------|-------|-----|---|
| Specialty/Subspecialty Name | Total | 1 | 2 | 3 | 4 | 5 | 6 | 7 |
| Sports Medicine (multidisciplinary) | 27 | 27 | | | | | | |
| Physical Medicine and Rehabilitation | 1,741 | 203 | 538 | 505 | 495 | | | |
| Brain Injury Medicine (multidisciplinary) | 22 | 22 | | | | | | |
| Neuromuscular Medicine (multidisciplinary) | 1 | 1 | | | | | | |
| Pediatric Rehabilitation Medicine | 39 | 14 | 25 | | | | | |
| Spinal Cord Injury Medicine | 27 | 27 | | | | | | |
| Sports Medicine (multidisciplinary) | 42 | 42 | | | | | | |
| Plastic Surgery - Independent | 198 | 63 | 68 | 67 | | | | |
| Plastic Surgery - Integrated | 1,164 | 203 | 204 | 203 | 194 | 180 | 180 | |
| Craniofacial Surgery | 7 | 7 | | | | | | |
| Hand Surgery (multidisciplinary) | 30 | 30 | | | | | | |
| Preventive Medicine (Aerospace Medicine) | 47 | 20 | 27 | | | | | |
| Preventive Medicine (Occupational Medicine) | 115 | 55 | 60 | | | | | |
| Preventive Medicine (Public Health and General Preventive Medicine) | 166 | 86 | 80 | | | | | |
| Undersea and Hyperbaric Medicine | 2 | 2 | | | | | | |
| Psychiatry | 8,121 | 2,299 | 2,213 | 2,081 | 1,528 | | | |
| Addiction Medicine (multidisciplinary) | 203 | 203 | | | | | | |
| Addiction Psychiatry | 92 | 92 | | | | | | |
| Child and Adolescent Psychiatry | 1,012 | 531 | 481 | | | | | |
| Consultation-Liaison Psychiatry | 94 | 94 | | | | | | |
| Forensic Psychiatry | 89 | 89 | | | | | | |
| Geriatric Psychiatry | 55 | 55 | | | | | | |
| Radiation Oncology | 748 | 176 | 190 | 185 | 197 | | | |
| Diagnostic Radiology | 4,494 | 1,149 | 1,120 | 1,112 | 1,113 | | | |
| Abdominal Radiology | 54 | 54 | | | | | | |
| Musculoskeletal Radiology | 42 | 42 | | | | | | |
| Neuroendovascular Intervention (multidisciplinary) | 8 | 5 | 3 | | | | | |
| Neuroradiology | 322 | 322 | | | | | | |
| Nuclear Radiology | 12 | 12 | | | | | | |
| Pediatric Radiology | 60 | 60 | | | | | | |
| Interventional Radiology - Independent | 153 | 122 | 31 | | | | | |
| Interventional Radiology - Integrated | 737 | 164 | 155 | 145 | 144 | 129 | | |
| Surgery | 9,794 | 2,966 | 1,933 | 1,731 | 1,614 | 1,550 | | |
| Surgery (Osteopathic Recognition) | 84 | 17 | 17 | 15 | 19 | 16 | | |
| Complex General Surgical Oncology | 132 | 66 | 66 | | | | | |
| Hand Surgery (multidisciplinary) | 9 | 9 | | | | | | |
| Pediatric Surgery | 88 | 47 | 41 | | | | | |
| Surgical Critical Care | 354 | 354 | | | | | | |
| Vascular Surgery - Independent | 279 | 145 | 134 | | | | | |
| Vascular Surgery - Integrated | 409 | 95 | 89 | 84 | 81 | 60 | | |
| Thoracic Surgery - Independent (Two-Year Programs) | 146 | 74 | 72 | | | | | |

Table 3 – Number of Residents/Fellows by Year in Program

| | | | Re | sident/l | Fellow Y | ear | | |
|--|-------|------|-----|----------|----------|-----|----|---|
| Specialty/Subspecialty Name | Total | 1 | 2 | 3 | 4 | 5 | 6 | 7 |
| Thoracic Surgery - Independent (Three-Year Programs) | 107 | 35 | 39 | 33 | | | | |
| Congenital Cardiac Surgery | 9 | 8 | 1 | | | | | |
| Thoracic Surgery - Integrated | 253 | 49 | 49 | 46 | 44 | 33 | 32 | |
| Urology | 1,885 | 402 | 399 | 370 | 354 | 360 | | |
| Female Pelvic Medicine and Reconstructive Surgery (multidisciplinary) | 38 | 16 | 16 | 6 | | | | |
| Pediatric Urology | 33 | 21 | 12 | | | | | |
| Transitional Year | 2039 | 2039 | | | | | | |
| Transitional Year (Osteopathic Recognition) | 20 | 20 | | | | | | |
| Internal Medicine-Pediatrics | 1,556 | 395 | 383 | 393 | 385 | | | |

Table 4 - Rate of Straight-Lining (June 2023)

| Specialty/Subspecialty Name | Number of Subcomp | Yr 1 | Yr 2 | Yr 3 | Yr 4 | Yr 5 | Yr 6 | Yr 7 |
|--|-------------------|-------|-------|-------|-------|------|------|------|
| Allergy and Immunology (330) | 19 | 7.2% | 18.3% | | | | | |
| Anesthesiology (7,497) | 23 | 28.3% | 23.7% | 24.8% | 36.3% | | | |
| Adult Cardiothoracic Anesthesiology (262) | 23 | 30.9% | | | | | | |
| Critical Care Medicine (multidisciplinary) (204) | 19 | 21.1% | | | | | | |
| Obstetric Anesthesiology (54) | 20 | 20.4% | | | | | | |
| Pain Medicine (multidisciplinary) (422) | 21 | 25.8% | | | | | | |
| Pediatric Anesthesiology (167) | 20 | 18.6% | | | | | | |
| Pediatric Cardiac Anesthesiology (14) | 21 | 0.0% | | | | | | |
| Regional Anesthesiology and Acute Pain Medicine (87) | 17 | 39.1% | | | | | | |
| Colon and Rectal Surgery (112) | 27 | 13.4% | | | | | | |
| Dermatology (1,639) | 21 | 12.9% | 12.2% | 22.4% | 0.0% | | | |
| Dermatopathology (multidisciplinary) (68) | 19 | 17.6% | | | | | | |
| Micrographic Surgery and Dermatologic Oncology (95) | 18 | 15.8% | | | | | | |
| Pediatric Dermatology (25) | 21 | 20.0% | | | | | | |
| Emergency Medicine (Three-Year Programs) (7,023) | 22 | 11.5% | 13.8% | 22.2% | | | | |
| Emergency Medicine (Four-Year Programs) (2,577) | 22 | 17.3% | 14.0% | 15.2% | 19.0% | | | |
| Emergency Medical Services (110) | 19 | 8.2% | | | | | | |
| Medical Toxicology (multidisciplinary) (105) | 22 | 3.6% | 6.0% | | | | | |
| Pediatric Emergency Medicine (multidisciplinary) (151) | 24 | 5.0% | 0.0% | 9.5% | | | | |
| Sports Medicine (multidisciplinary) (16) | 20 | 0.0% | | | | | | |
| Undersea and Hyperbaric Medicine (multidisciplinary) (13) | 22 | 0.0% | | | | | | |
| Family Medicine (15,022) | 19 | 7.8% | 7.5% | 11.0% | | | | |
| Clinical Informatics (multidisciplinary) (23) | 21 | 0.0% | 0.0% | | | | | |
| Geriatric Medicine (multidisciplinary) (45) | 22 | 4.4% | | | | | | |
| Hospice and Palliative Medicine (multidisciplinary) (491) | 20 | 10.4% | | | | | | |
| Sports Medicine (multidisciplinary) (303) | 20 | 7.5% | | | | | | |
| Internal Medicine (32,898) | 21 | 15.4% | 14.7% | 23.5% | | | | |
| Adult Congenital Heart Disease (30) | 19 | 15.0% | 20.0% | | | | | |
| Advanced Heart Failure and Transplant Cardiology (86) | 21 | 34.9% | | | | | | |
| Cardiovascular Disease (3,598) | 17 | 15.9% | 20.5% | 34.7% | | | | |
| Clinical Cardiac Electrophysiology (342) | 24 | 16.4% | 30.8% | | | | | |
| Clinical Informatics (multidisciplinary) (74) | 21 | 0.0% | 3.7% | | | | | |
| Critical Care Medicine (376) | 19 | 10.0% | 16.8% | | | | | |
| Endocrinology, Diabetes, and Metabolism (745) | 19 | 4.4% | 9.2% | | | | | |
| Gastroenterology (2,039) | 17 | 14.1% | 18.2% | 30.1% | | | | |
| Gastroenterology (Dual Gastroenterology/Transplant Hepatology Pathway) (54) | 22 | | 0.0% | 15.8% | | | | |
| Geriatric Medicine (multidisciplinary) (264) | 22 | 8.3% | | | | | | |
| Hematology and Medical Oncology (2,197) | 22 | 12.4% | 12.8% | 25.1% | | | | |
| Infectious Disease (841) | 23 | 6.5% | 14.8% | | | | | |

Table 4 - Rate of Straight-Lining (June 2023)

| Specialty/Subspecialty Name | Number of | Yr 1 | Yr 2 | Yr 3 | Yr 4 | Yr 5 | Yr 6 | Yr 7 |
|---|---------------|-------|-------|-------|-------|-------|-------|-------|
| Interventional Cardiology (377) | Subcomp 17 | 32.9% | | | | | | |
| Medical Oncology (5) | 21 | 0.0% | 0.0% | | | | | |
| Nephrology (904) | 21 | 8.8% | 20.5% | | | | | |
| Pulmonary Disease (58) | 19 | 6.3% | 7.7% | | | | | |
| Pulmonary Disease and Critical Care Medicine | 19 | 0.3% | 7.790 | | | | | |
| (2,362) | 20 | 14.8% | 14.6% | 26.2% | | | | |
| Rheumatology (579) | 21 | 7.9% | 15.2% | | | | | |
| Sleep Medicine (multidisciplinary) (229) | 18 | 20.5% | | | | | | |
| Transplant Hepatology (49) | 16 | 24.5% | | | | | | |
| Medical Genetics and Genomics (62) | 17 | 0.0% | 25.0% | | | | | |
| Clinical Biochemical Genetics (10) | 19 | 0.0% | 0.0% | | | | | |
| Laboratory Genetics and Genomics (80) | 19 | 0.0% | 0.0% | | | | | |
| Medical Biochemical Genetics (14) | 16 | 14.3% | | | | | | |
| Molecular Genetic Pathology (multidisciplinary) (58) | 22 | 15.5% | | | | | | |
| Neurological Surgery (1,615) | 20 | 11.9% | 9.6% | 9.2% | 9.5% | 10.1% | 12.9% | 20.4% |
| Neuroendovascular Intervention (multidisciplinary) (3) | 20 | 66.7% | | | | | | |
| Neurology (3,708) | 27 | 11.6% | 4.9% | 8.0% | 16.0% | | | |
| Clinical Neurophysiology (147) | 28 | 5.4% | | | | | | |
| Epilepsy (155) | 24 | 13.5% | | | | | | |
| Neurocritical Care (multidisciplinary) (171) | 24 | 1.2% | 20.7% | | | | | |
| Neuroendovascular Intervention (multidisciplinary) (5) | 20 | 0.0% | 0.0% | | | | | |
| Neurodevelopmental Disabilities (33) | 32 | 10.0% | 0.0% | 0.0% | 11.1% | | | |
| Neuromuscular Medicine (multidisciplinary) (96) | 27 | 7.3% | | | | | | |
| Vascular Neurology (205) | 25 | 12.2% | | | | | | |
| Child Neurology (493) | 26 | 3.2% | 2.4% | 10.2% | | | | |
| Nuclear Medicine (85) | 22 | 19.1% | 5.9% | 33.3% | | | | |
| Obstetrics and Gynecology (6,059) | 32 | 6.4% | 7.4% | 6.9% | 15.0% | | | |
| Complex Family Planning (58) | 25 | 0.0% | 3.4% | | | | | |
| Gynecologic Oncology (248) | 27 | 1.1% | 3.7% | 13.0% | | | | |
| Maternal-Fetal Medicine (434) | 26 | 2.6% | 4.8% | 6.6% | | | | |
| Reproductive Endocrinology and Infertility (173) | 22 | 1.7% | 3.6% | 8.5% | | | | |
| Urogynecology and Reconstructive Pelvic Surgery (multidisciplinary) (168) | 28 | 0.0% | 0.0% | 7.8% | | | | |
| Ophthalmology (1,769) | 20 | 14.8% | 8.8% | 10.7% | 22.5% | | | |
| Ophthalmic Plastic and Reconstructive Surgery (5) | 17 | 0.0% | 0.0% | | | | | |
| Orthopaedic Surgery (4,544) | 20 | 22.1% | 20.7% | 24.1% | 28.1% | 34.0% | | |
| Adult Reconstructive Orthopaedic Surgery (53) | 18 | 52.8% | | | | | | |
| Foot and Ankle Orthopaedic Surgery (18) | 21 | 61.1% | | | | | | |
| Hand Surgery (multidisciplinary) (163) | 20 | 31.3% | | | | | | |
| Musculoskeletal Oncology (16) | 18 | 25.0% | | | | | | |
| Orthopaedic Sports Medicine (209) | 18 | 30.6% | | | | | | |
| Orthopaedic Surgery of the Spine (26) | 19 | 42.3% | | | | | | |
| Orthopaedic Trauma (19) | 21 | 36.8% | | | | | | |

Table 4 - Rate of Straight-Lining (June 2023)

| Specialty/Subspecialty Name | Number of | Yr 1 | Yr 2 | Yr 3 | Yr 4 | Yr 5 | Yr 6 | Yr 7 |
|--|---------------|-------|--------|--------|--------|-------|------|------|
| Pediatric Orthopaedic Surgery (35) | Subcomp 23 | 8.6% | | | | | | |
| | 18 | 0.0% | 0.0% | 2.3% | | | | |
| Osteopathic Neuromusculoskeletal Medicine (84) | | | 6.3% | 5.0% | 9.00% | 11.4% | | |
| Otolaryngology – Head and Neck Surgery (1,840) | 23 | 11.9% | | 5.0% | 8.2% | 11.4% | | |
| Neurotology (39) | 19 | 13.0% | 12.5% | | | | | |
| Pediatric Otolaryngology (44) | 19 | 15.9% | 10 50/ | 10.00/ | 00.00/ | | | |
| Pathology (Anatomic and Clinical) (2,365) | 21 | 11.8% | 10.7% | 10.0% | 22.9% | | | |
| Blood Banking/Transfusion Medicine (47) | 23 | 14.9% | | | | | | |
| Clinical Informatics (multidisciplinary) (27) | 21 | 0.0% | 0.0% | | | | | |
| Chemical pathology (2) | 19 | 0.0% | | | | | | |
| Cytopathology (107) | 21 | 15.9% | | | | | | |
| Forensic Pathology (62) | 19 | 6.5% | | | | | | |
| Hematopathology (126) | 23 | 13.5% | | | | | | |
| Medical Microbiology (9) | 21 | 22.2% | | | | | | |
| Neuropathology (60) | 20 | 0.0% | 3.4% | | | | | |
| Pediatric Pathology (17) | 19 | 23.5% | | | | | | |
| Selective Pathology (Focused Anatomic) (105) | 19 | 12.4% | | | | | | |
| Selective Pathology (Surgical) (88) | 19 | 21.6% | | | | | | |
| Pediatrics (9,709) | 22 | 4.1% | 4.3% | 8.4% | | | | |
| Adolescent Medicine (98) | 25 | 0.0% | 0.0% | 4.8% | | | | |
| Child Abuse Pediatrics (59) | 28 | 0.0% | 8.3% | 12.5% | | | | |
| Clinical Informatics (multidisciplinary) (31) | 21 | 0.0% | 0.0% | | | | | |
| Developmental-Behavioral Pediatrics (111) | 24 | 0.0% | 0.0% | 0.0% | | | | |
| Neonatal-Perinatal Medicine (859) | 26 | 4.0% | 4.6% | 10.1% | | | | |
| Pediatric Cardiology (496) | 23 | 3.4% | 6.8% | 10.9% | | | | |
| Pediatric Critical Care Medicine (627) | 23 | 0.8% | 3.9% | 8.5% | | | | |
| Pediatric Emergency Medicine (multidisciplinary) (471) | 24 | 0.6% | 5.5% | 5.8% | | | | |
| Pediatric Endocrinology (235) | 24 | 3.4% | 15.4% | 7.1% | | | | |
| Pediatric Gastroenterology (342) | 24 | 4.1% | 6.1% | 10.4% | | | | |
| Pediatric Hematology/Oncology (483) | 25 | 7.0% | 9.6% | 10.3% | | | | |
| Pediatric Hospital Medicine (211) | 21 | 0.0% | 0.0% | | | | | |
| Pediatric Infectious Diseases (187) | 26 | 0.0% | 0.0% | 1.7% | | | | |
| Pediatric Nephrology (151) | 26 | 1.9% | 4.9% | 7.1% | | | | |
| Pediatric Pulmonology (198) | 21 | 0.0% | 4.2% | 10.3% | | | | |
| Pediatric Rheumatology (103) | 25 | 3.1% | 0.0% | 2.9% | | | | |
| Sports Medicine (multidisciplinary) (27) | 20 | 3.7% | 0.070 | 2.0 70 | | | | |
| Pediatric Transplant Hepatology (13) | 24 | 0.0% | | | | | | |
| Physical Medicine and Rehabilitation (1,741) | 24 | 9.4% | 7.4% | 8.3% | 21.8% | | | |
| Brain Injury Medicine (multidisciplinary) (22) | 23 | 4.5% | 7.470 | 0.070 | 21.0% | | | |
| | | | | | | | | |
| Neuromuscular Medicine (multidisciplinary) (1) | 27 | 0.0% | 10.00/ | | | | | |
| Pediatric Rehabilitation Medicine (39) | 24 | 0.0% | 12.0% | | | | | |
| Spinal Cord Injury Medicine (27) | 23 | 3.7% | | | | | | |
| Sports Medicine (multidisciplinary) (42) | 20 | 21.4% | | | | | | |

Table 4 - Rate of Straight-Lining (June 2023)

| Specialty/Subspecialty Name | Number of | Yr 1 | Yr 2 | Yr 3 | Yr 4 | Yr 5 | Yr 6 | Yr 7 |
|---|---------------|-------|---------|--------|--------|--------|--------|------|
| Plastic Surgery - Integrated (1,164) | Subcomp 22 | 19.2% | 15.7% | 16.3% | 16.5% | 23.9% | 22.8% | |
| Craniofacial Surgery (7) | 18 | 42.9% | 13.7 70 | 10.570 | 10.570 | 20.970 | 22.070 | |
| Hand Surgery (multidisciplinary) (27) | 20 | 11.1% | | | | | | |
| Preventive Medicine (Aerospace Medicine) (47) | 20 | 5.0% | 22.2% | | | | | |
| Preventive Medicine (Occupational Medicine) (115) | 21 | 0.0% | 1.7% | | | | | |
| Preventive Medicine (Public Health and General Preventive Medicine) (166) | 20 | 0.0% | 0.0% | | | | | |
| Undersea and Hyperbaric Medicine (multidisciplinary) (2) | 22 | 50.0% | | | | | | |
| Psychiatry (8,121) | 21 | 13.1% | 11.1% | 12.6% | 17.9% | | | |
| Addiction Medicine (multidisciplinary) (202) | 16 | 5.9% | | | | | | |
| Addiction Psychiatry (92) | 17 | 16.3% | | | | | | |
| Child and Adolescent Psychiatry (1,011) | 23 | 4.3% | 9.8% | | | | | |
| Consultation-Liaison Psychiatry (94) | 16 | 14.9% | | | | | | |
| Forensic Psychiatry (89) | 17 | 3.4% | | | | | | |
| Geriatric Psychiatry (55) | 20 | 12.7% | | | | | | |
| Radiation Oncology (748) | 21 | 18.8% | 19.5% | 24.9% | 42.6% | | | |
| Diagnostic Radiology (4,494) | 24 | 36.0% | 33.7% | 32.5% | 43.8% | | | |
| Abdominal Radiology (54) | 20 | 18.5% | | | | | | |
| Musculoskeletal Radiology (42) | 22 | 16.7% | | | | | | |
| Neuroendovascular Intervention (multidisciplinary) (8) | 20 | 20.0% | 33.3% | | | | | |
| Neuroradiology (322) | 21 | 28.3% | | | | | | |
| Nuclear Radiology (12) | 20 | 16.7% | | | | | | |
| Pediatric Radiology (60) | 20 | 20.0% | | | | | | |
| Interventional Radiology - Independent (153) | 24 | 25.8% | 19.6% | | | | | |
| Interventional Radiology - Integrated (737) | 31 | 37.4% | 30.4% | 35.1% | 32.6% | 34.8% | | |
| Surgery (9,794) | 18 | 26.9% | 18.3% | 17.0% | 18.3% | 33.1% | | |
| Complex General Surgical Oncology (132) | 23 | 15.0% | 18.9% | | | | | |
| Hand Surgery (Surgery) (9) | 20 | 0.0% | | | | | | |
| Pediatric Surgery (88) | 25 | 10.6% | 19.5% | | | | | |
| Surgical Critical Care (354) | 25 | 21.5% | | | | | | |
| Vascular Surgery - Independent (279) | 28 | 13.8% | 19.4% | | | | | |
| Vascular Surgery - Integrated (409) | 28 | 14.7% | 12.4% | 16.7% | 19.8% | 41.7% | | |
| Thoracic Surgery- Independent (Two-Year Programs) (146) | 23 | 1.4% | 16.7% | | | | | |
| Thoracic Surgery - Independent (Three-Year Programs) (107) | 23 | 0.0% | 12.8% | 18.2% | | | | |
| Congenital Cardiac Surgery (9) | 17 | 12.5% | 0.0% | | | | | |
| Thoracic Surgery - Integrated (253) | 24 | 20.4% | 12.2% | 10.9% | 18.2% | 24.2% | 31.3% | |
| Urology (1,833) | 20 | 17.2% | 11.0% | 14.1% | 11.3% | 22.8% | | |
| Urogynecology and Reconstructive Pelvic Surgery (multidisciplinary) (38) | 28 | 0.0% | 6.3% | 0.0% | | | | |
| Pediatric Urology (33) | 21 | 23.8% | 25.0% | | | | | |
| Transitional Year (2,038) | 19 | 19.4% | | | | | | |

Note: The following specialties and subspecialties do not contain data and are not included within the data report due to being a newly designated program or containing an insufficient number of learners.

Overall

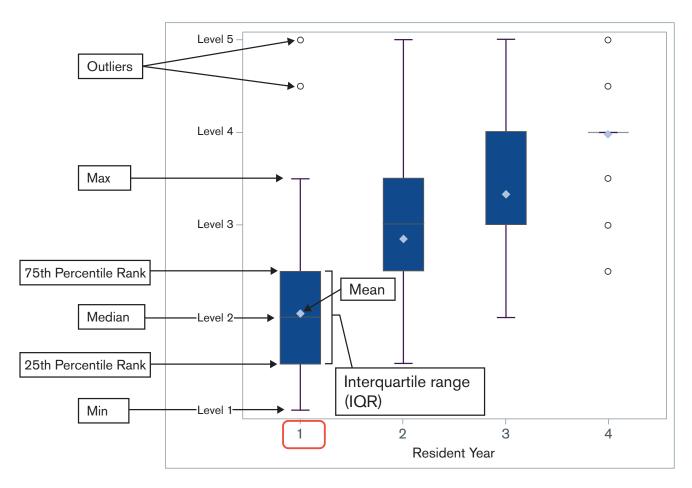
- Chemical Pathology (Pathology)
- Clinical Biochemical Genetics (Medical Genetics and Genomics)
- Congenital Cardiac Surgery (Thoracic Surgery)
- Craniofacial Surgery (Plastic Surgery)
- Hand Surgery (Surgery)
- Medical Microbiology (Pathology)
- Medical Oncology (Internal Medicine)
- Neuroendovascular Intervention (Neurological Surgery)
- Neuroendovascular Intervention (Neurology)
- Neuroendovascular Intervention (Radiology)
- Neuromuscular Medicine (Physical Medicine and Rehabilitation)
- Ophthalmic Plastic and Reconstructive Surgery (Ophthalmology)
- Selective Pathology (Pathology)
- Undersea and Hyperbaric Medicine (Preventive Medicine)

Osteopathic Recognition

- Allergy and Immunology
- Cardiovascular Disease (Internal Medicine)
- Emergency Medicine
- Hospice and Palliative Medicine (Internal Medicine)
- Internal Medicine-Pediatrics
- Neurological Surgery
- Neurology
- Pediatrics
- Physical Medicine and Rehabilitation
- Plastic Surgery
- Psychiatry
- Pulmonary Disease and Critical Care Medicine (Internal Medicine)
- Sports Medicine (Pediatrics)
- Urology

FIGURE 1: KEY TO BOX PLOTS

Box plots provide a rigorous and robust way to display complex data, such as for the Milestones. The components of the box plots used for the Milestones are shown below.



As seen in this diagram, the median Milestones level for each resident year is represented by the horizontal line, bounded by the 25th and 75th percentile of Milestone ratings, also known as the interquartile range (IQR). The mean rating is represented by the diamond but should be interpreted with caution given that the Milestones are ordinal, not interval data. "Min" represents the lowest level and "Max" the highest level (the "whiskers"), excluding outliers (represented by the open circles). As would be expected, there is a general upward trajectory in this example subcompetency from Year 1 (median Level 2) to Year 4 (median Level 4).

Most Milestone sets include five levels of development with transition zones between each level (designated as half increments, such as Level 2.5). In this example, the box plot for Resident Year 1 (highlighted by the red box) shows that the median is Level 2, and the IQR extends from Level 1.5 (25th percentile) to Level 2.5 (75th percentile).

With regard to Milestone levels within an individual residency or fellowship year (i.e., post-graduate year (PGY)), the levels can be sorted from least to greatest, and then graphed as shown in this box plot. In the example above, the highest 50 percent of the Resident Year 1 group were at or above Milestone Level 2; they are represented by everything above the median line. Fifty percent of the Year 1 residents fall between Level 1.5 and Level 2.5 (IQR). Those in the top 25 percent of Milestone judgments in the Year 1 group are shown by the top "whisker" (here labeled as "Max") and the outlier open circles.

The outliers represent those who were judged to be substantially higher than normal (in this case we see two outlier circles) or much lower than normal (in this example there are no low outliers). The number of people represented by the circles will vary by the sample size of that specialty/subspecialty.

Box plots provide information on more than just the four split groups. They also show which way the Milestone data can "sway." For example, if the majority of residents/fellows are judged much higher as comparted to just a few residents/fellows being judged much lower, the median will be higher, or the top whisker might be longer than the bottom one. Box plots provide a better overview of the data's distribution nationally than simple means and standard deviations.

The box plots must be interpreted in the context of the Milestones descriptions for each subcompetency within each discipline. Provided below are links to each specialty's Milestones Sets to help guide review of the data.

Specialty:

Neurological Surgery

Allergy and Immunology Osteopathic Neuromusculoskeletal Medicine

Anesthesiology Otolaryngology - Head and Neck Surgery

Colon and Rectal Surgery Pathology

Dermatology Pediatrics

Emergency Medicine Physical Medicine and Rehabilitation

Radiation Oncology

Family Medicine Plastic Surgery

Internal Medicine Preventive Medicine

Medical Genetics and Genomics Psychiatry

Neurology Radiology

Nuclear Medicine Surgery

Obstetrics and Gynecology Thoracic Surgery

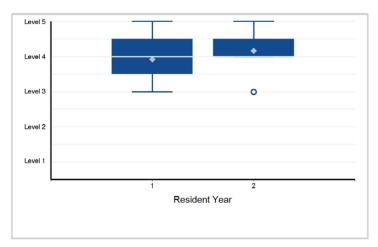
Ophthalmology Transitional Year

Orthopaedic Surgery Urology

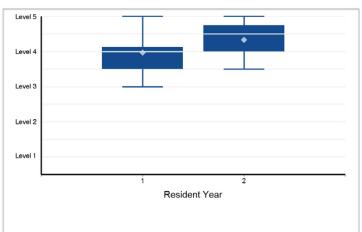
TABLE 121: SPECIALTY: Preventive Medicine (Aerospace Medicine)

| Resident Year | 1 | 2 | Total Residents |
|----------------|----|----|-----------------|
| # of Residents | 20 | 27 | 47 |

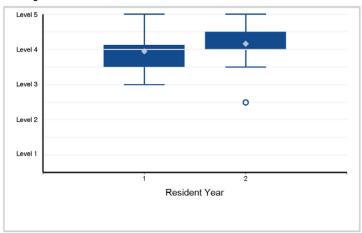
1. Patient Care - Patient Care 1: Health and Performance Optimization



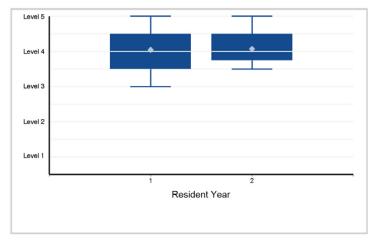
2. Patient Care - Patient Care 2: Fitness for Duty and Medical Standards



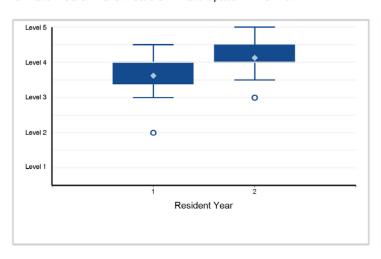
3. Patient Care - Patient Care 3: Hazard Recognition, Mitigation, and Management



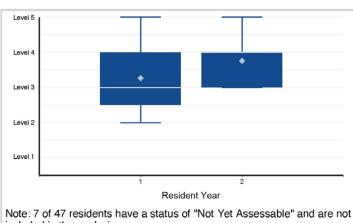
4. Patient Care - Patient Care 4: Clinical Care Skills



5. Patient Care - Patient Care 5: Air and Space Environment



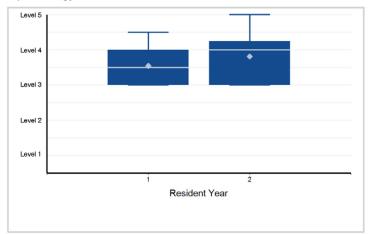
6. Patient Care - Patient Care 6: Aeromedical Transport



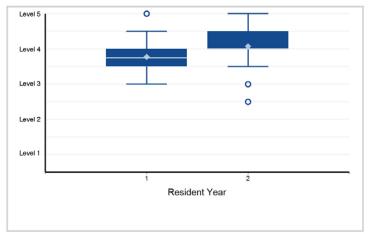
included in the analysis.

SPECIALTY: Preventive Medicine (Aerospace Medicine)

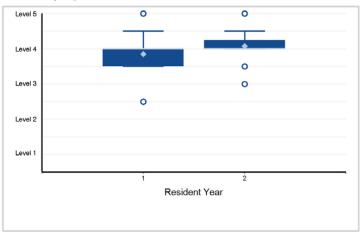
7. Medical Knowledge - Medical Knowledge 1: Biostatistics and Epidemiology



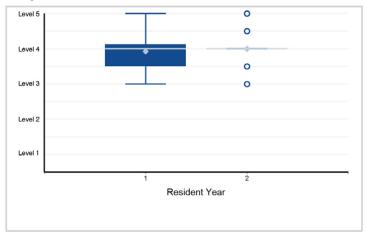
8. Medical Knowledge - Medical Knowledge 2: Regulatory



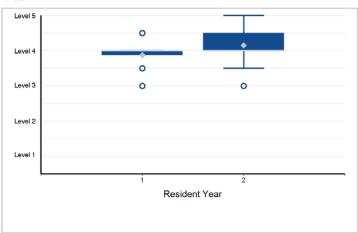
9. Systems-Based Practice - Systems-Based Practice 1: Patient Safety and Quality Improvement



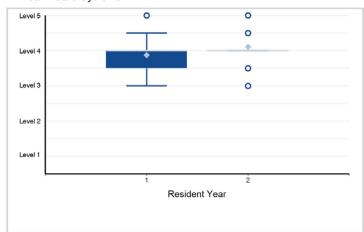
 Systems-Based Practice - Systems-Based Practice 2: System Navigation for Patient-Centered Care



11. Systems-Based Practice - Systems-Based Practice 3: Population Health

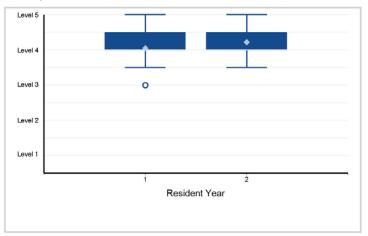


12. Systems-Based Practice - Systems-Based Practice 4: Physician Role in Health Care Systems

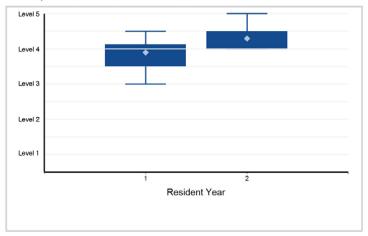


SPECIALTY: Preventive Medicine (Aerospace Medicine)

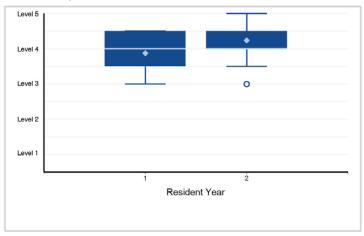
13. Practice-Based Learning and Improvement - Practice-Based Learning and Improvement 1: Evidence-Based and Informed Practice



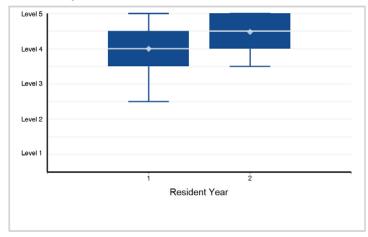
14. Practice-Based Learning and Improvement - Practice-Based Learning and Improvement 2: Reflective Practice and Commitment ...



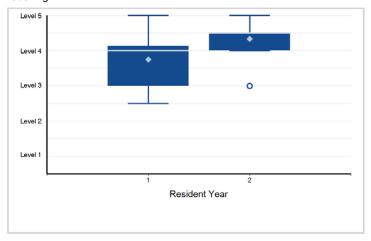
15. Professionalism - Professionalism 1: Professional Behavior and Ethical Principles



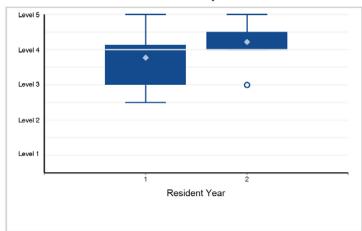
16. Professionalism - Professionalism 2: Accountability/Conscientiousness



17. Professionalism - Professionalism 3: Self-Awareness and Help-Seeking

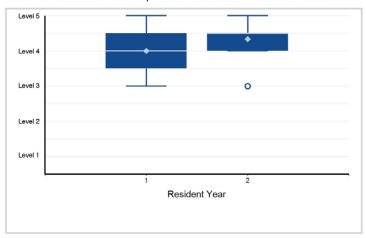


18. Interpersonal and Communication Skills - Interpersonal and Communication Skills 1: Patient- and Family-Centered Communication



SPECIALTY: Preventive Medicine (Aerospace Medicine)

19. Interpersonal and Communication Skills - Interpersonal and Communication Skills 2: Interprofessional and Team Communication



20. Interpersonal and Communication Skills - Interpersonal and Communication Skills 3: Communication within Health Care Systems

